

AGREEMENT ON THE CONSERVATION OF AFRICAN-EURASIAN MIGRATORY WATERBIRDS

Doc. AEWA/StC23 Inf.8 Agenda item 10 24 April 2023

23rd MEETING OF THE STANDING COMMITTEE

26-27 June 2023, Virtual Meeting Format

NOTE: document AEWA/StC Inf. 23.8 is the full report presented at MOP8

REPORT ON THE CONSERVATION STATUS OF MIGRATORY WATERBIRDS IN THE AGREEMENT AREA

Eighth Edition

Introduction

Article IV of the Agreement introduces the AEWA Action Plan (Annex 3 to the Agreement). Paragraph 7.4 of the AEWA Action Plan requires the Agreement Secretariat, in coordination with the Technical Committee and the Parties, to prepare a series of seven international reviews on the implementation of the Action Plan. These reviews shall be prepared at different frequencies, as per paragraph 7.5, and shall be submitted to the Meeting for the Parties (MOP) for consideration.

Amongst these seven international reviews is the *Report on the Conservation Status of Migratory Waterbirds in the Agreement Area* (aka Conservation Status Report - CSR). This review has been produced regularly and submitted to each session of the MOP so far.

In accordance with paragraph 7.5, which determines the frequency of each international review, this report shall be produced for each session of the MOP. The 8th edition of the Report on the Conservation Status of Migratory Waterbirds in the Agreement Area (CSR8), as per item 7.4 (a) of the Agreement's Action Plan, is scheduled for submission to the 8th Session of the Meeting of the Parties (MOP8) to AEWA.

Thanks to the generous support from the Governments of Germany, Switzerland, the United Kingdom, Norway and Croatia, the Secretariat was able to contract Wetlands International in August 2020 to produce CSR8. To ensure that the best available knowledge is used, the AEWA Contracting Parties were invited to review the draft status assessments produced (revised population sizes and trends) in November 2020, which, after incorporation of feedback received, formed the basis for producing the draft which was submitted to the 15th meeting of the AEWA Technical Committee that took place on 25-29 January 2021. The Technical Committee approved the draft CSR8 with some minor additions that were reflected after the meeting. At its 16th meeting on 4-6 May 2021, the Standing Committee reviewed and approved CSR8 for submission to MOP8.

Action Requested from the Meeting of the Parties

The Meeting of the Parties is invited to take note of the 8th edition of the Report on the Conservation Status of Migratory Waterbirds in the Agreement Area (CSR8) and take its conclusions and recommendations into account in the decision-making process.

Report on the Conservation Status of Migratory Waterbirds in the Agreement Area

Eighth Edition

2021

Report prepared by Wetlands International

Szabolcs Nagy & Tom Langendoen

With contributions from

Anna Staneva and Claire Rutherford (BirdLife International), Andrea Angel and Ross Wanless (Global Seabird Group of BirdLife International), Tim Dodman (Wetlands International), Eva Silarova and Jana Škorpilová (Pan-European Common Bird Monitoring Scheme Central Coordination Unit), Mikhail Kalyakin, Anton Morkovin and Olga Voltzit (Birds Russia), Sergey Sklyarenko and Ruslan Urazaliyev (Association for the Conservation of Biodiversity of Kazakhstan), Roman Kashkarov and Anna Ten (Uzbekistan Society for the Protection of Birds), Eldar Rustamov (Turkmenistan)

Financially supported by

the German Federal Ministry for the Environment and Nuclear Safety
the Swiss Federal Office for the Environment
the UK Department for Environment, Food & Rural Affairs
the Norwegian Environmental Agency
the Croatian Ministry of Economy and Sustainable Development

Table of Contents

| Executive Summary | 4 |
|--|----|
| Acknowledgements | 6 |
| Introductions | |
| Part 1. Taxonomic and geographic patterns of migratory waterbird populations included in the Agreement | |
| Part 2. Population sizes | 12 |
| Part 3. Population trends | 16 |
| Part 4. Species of global conservation concern | 28 |
| Part 5. Strategic plan indicators | 33 |
| P1. At least 75% of AEWA populations with known trends show a stable or increasing trend | 33 |
| P2. At least 55% of 'priority' populations (as established in 2018) show a stable or increasing trend | 33 |
| P3. At least 60% of populations with unfavourable conservation status in 2018 show a stable or increasing trend. | 35 |
| P4. Percentage of harvested AEWA populations with known trends that show a stable or increasing trend | |
| P5. At least 70% of AEWA populations highly dependent on site networks with known trends show a stable or increasing trend | |
| P6. At least 70% of dispersed AEWA populations with known trends show a stable or increasing trend | 37 |
| Annex 1. Size and trend estimates for AEWA populations | 38 |
| Annex 2: AEWA populations with only "Best guess" population estimates by flyway grou | - |
| Annex 3. AEWA populations with "No idea" and "Poor" trend quality by flyway groups | |
| Annex 4: AEWA populations in rapid short-term decline by flyway group | 49 |
| Annex 5. AEWA populations in long-term decline by flyway group | 54 |
| Annex 6. List of national PECBMS coordinators | 62 |
| Annex 7. List of current national IWC coordinators | 63 |

Executive Summary

This is the eighth edition of the AEWA Conservation Status Report (CSR8). It is also the first CSR prepared to monitor progress under the Strategic Plan 2019-2027.

AEWA is the oldest and the only legally binding multi-species CMS instrument for birds, providing a framework for the conservation and sustainable use of almost half a billion waterbirds across a third of the world (326–430 million individuals based on the latest estimates) of 560 populations of 255 water- and seabird species in Africa and Eurasia. The implementation of AEWA contributes to the delivery of the Sustainable Development Goals and to the realisation of the targets of the Post-2020 Global Biodiversity Framework.

Knowledge on the status of waterbird populations has improved, but important gaps remain particularly in the eastern part of the Agreement Area where there are fewer Parties. Compared to CSR7, population size estimates have marginally improved. Now, the population estimates are based on surveys for over two-third of all AEWA populations and the short-term (10-years) population trend estimates are based on adequate population monitoring also for two-third of the AEWA populations. Overall, this means that the conservation status of 54% of the AEWA populations can be assessed based on monitoring, which is about 12 percentage points lower than the target set in the AEWA Strategic Plan 2019–2027. To achieve this target, a more systematic approach to waterbird monitoring is needed both at national level and in the provision of technical and financial assistance complementing the successful example of the Wadden Sea Flyway Initiative also in other parts of the Agreement Area. Besides the further development and maintenance of the International Waterbird Census, development of adequate breeding birds monitoring schemes is needed also in Africa, Central and Southwest Asia as well as in Russia, which received inadequate attention so far.

The number of decreasing populations, both in the short- and in the long-term, is 40% higher than the number of increasing populations and this proportion has not changed substantially over the last 15 years. The proportion of decreasing AEWA populations is higher in the eastern part of the Agreement Area where there are fewer AEWA Parties, notably in Central and Southwest Asia as well as in Eastern and Southern Africa. AEWA should step up the recruitment of new Contracting Parties in these flyways and intensify the provision of technical assistance to implement the Agreement through the Plan of Action for Africa and institute a similar mechanism for Central and Southwest Asia.

The proportion of AEWA 'priority' populations¹ with stable or increasing trends remains unchanged, but the target of at least 55% set for the purpose level indicator P2 of the AEWA Strategic Plan 2019–2027 has not been achieved yet. Less than 70% of the 'priority' populations are subject of international action plans and an even smaller proportion of the plans are coordinated by an AEWA International Working Group and implemented comprehensively. To achieve the target set in the AEWA Strategic Plan, gaps in action planning and implementation of the plans should be filled particularly by the Principal Range States of these populations.

The proportion of populations with unfavourable conservation status in 2018 that show a stable or increasing trend has slightly increased, but the target of 60% set for the purpose level indicator P3 of the AEWA Strategic Plan 2019–2027 has not been achieved yet.

Accelerating the production of conservation and management guidance and their national *implementation* for the 204 (over 36% of all AEWA populations) foreseen in the AEWA Strategic Plan 2019–2027 is urgently needed.

Three out of the six purpose level indicators of the AEWA Strategic Plan 2019–2027 show negative change compared to the 2018 baseline.

¹ Populations of Globally Threatened and Near Threatened species or populations listed in Column A, Categories 2 and 3 and marked with an asterisk.

These are:

- P1. At least 75% of AEWA populations with known trends show a stable or increasing trend;
- P5. At least 70% of AEWA populations highly dependent on networks of sites in any season with known trends, show a stable or increasing trend;
- P6. At least 70% of dispersed AEWA populations in any season with known trends show a stable or increasing trend.

The three indicators are closely connected because the majority of the AEWA populations are dispersed mainly in the breeding or in the non-breeding season, but a significant proportion of their populations concentrate on sites in the other season. Therefore, most of them depend both on site conservation and sympathetic habitat management on a sufficiently large scale to result in population level positive impact.

These indicators highlight the importance of protecting key sites and implementing the habitat conservation actions of the AEWA Strategic Plan 2019-2027 and the related provisions of the AEWA Action Plan. Unless a comprehensive and coherent AEWA Flyway Site Network is created and managed in close collaboration with other treaties and habitats for dispersed species are managed sustainably, it is unlikely that the status of these species will improve.

Although many AEWA populations are important quarry species, the information needed for their sustainable use and management is largely inadequate. In the absence of information from Range States about which species are being harvested in their territories, it has not been possible yet to establish the baseline and target purpose level indicator P4. (Percentage of harvested AEWA populations with known trends that show a stable or increasing trend). This basic information gap should be urgently filled in 2022 as a first step towards ensuring that AEWA waterbird populations are sustainably used and managed across their flyways (Objective 2 of the AEWA Strategic Plan 2019–2027).

Acknowledgements

The 8th edition of the *Report on the Conservation Status of Migratory Waterbirds in the Agreement Area* is the result of a collaborative effort of Wetlands International, BirdLife International and the EBCC. Several sources that were specifically produced for this or earlier editions of the CSR are available on the website of Wetlands International².

Updated population estimates were greatly assisted by the population and trend data provided by the EU Member States in the frame of their reporting under Article 12 of the EU Birds Directive for the period of 2013–2018³ and, in the case of European countries outside of the EU, by BirdLife partner organisations in the frame of the European Red List of Birds Project funded by the European Commission (in preparation). We are grateful to Anna Staneva and Claire Rutherford of BirdLife International for making these data available to us.

We have also used for the status assessment the AEWA national reports on population status and we are grateful to the national focal points and experts who contributed to these reports.

We are grateful to the national coordinators of the Pan-European Common Bird Monitoring Scheme (PECMBS⁴) of the European Bird Census Council which has provided breeding trend data on some abundant waterbird species and, for the first time, this data was analysed by populations (Annex 6). We thank Eva Silarova and Jana Škorpilová for facilitating this assessment.

In some cases, results of the 2nd Southern African Bird Atlas Project (SABAP2) coordinated by the Animal Demography Unit of the University of Cape Town were used to estimate trends of Southern African waterbird populations.

Population size and trend estimates were greatly improved by the enhanced survey efforts supported through the Mediterranean Waterbirds Project⁵ in North Africa, the Wadden Sea Flyway Initiative⁶ along the Atlantic seaboard of Africa and the Adriatic Flyway Project⁷ in the north-east Adriatic. Grants from the Swedish Environmental Protection Agency and from the Norwegian Environment Agency have contributed greatly to support counts and mobilize data in Eastern Africa as well as in the Black Sea and Caspian regions respectively. The activities of the Technical Support Unit for the Plan of Action for Africa have also contributed to collecting new data and mobilizing or improving existing data.

The African-Eurasian Waterbird Census, as the flyway level implementation of the International Waterbird Census, is one of the most important monitoring schemes contributing data to this and the above-mentioned assessments. The results of the IWC trend analyses are available through the IWC Online portal⁸. Our special gratitude goes to the c. 20,000 observers who collected data from more than 17,000 sites in the AEWA region and the national IWC coordinators (Annex 7). We are also grateful to the members of the Strategic Working Group of the African-Eurasian Waterbird Monitoring Partnership⁹ who provided useful strategic guidance on the development of waterbird monitoring in the flyway.

We are grateful for the financial support towards data management provided by the Association of Members of Wetlands International and for the flyway level coordination of the African-Eurasian Waterbird Census by the Swiss Federal Office for the Environment, the Norwegian Environment Agency as well as by the EU LIFE+ NGO Operational Grant. Collection of the data would not have

² https://www.wetlands.org/publications/1304/

³ https://nature-art12.eionet.europa.eu/article12/summary

⁴ http://www.ebcc.info/pecbm.html

⁵ http://www.medwaterbirds.net/

⁶ http://www.waddensea-secretariat.org/management/projects/wadden-sea-flyway-initiative-wsfi

⁷ http://www.euronatur.org/Adriatic-Flyway.937.0.html

⁸ http://iwc.wetlands.org

⁹ https://europe.wetlands.org/our-network/waterbird-monitoring-partnership/

been possible without the funding provided for waterbird monitoring nationally and regionally by a wide range of governmental and non-governmental organisations.

The IWC trend analysis, the production of population size and trend estimates based on this analysis and the collection and review of other sources and the production of CSR8 was possible thanks to the generous support of the Governments of Germany, Switzerland, the United Kingdom, Norway, and Croatia.

The text and the status assessments were greatly improved by comments made by Neil Baker, Robin Colin, Tony Fox, Richard Hearn, Alfonso Hernandes Rios, Menno Hornman, Alistair McInnes, Jesper Madsen, Kerryn Morrison, Eileen Rees, Marc van Roomen and Paul Rose.

Introductions

Article IV of the Agreement text introduces the AEWA Action Plan, which is attached as Annex 3 to the Agreement. Paragraph 7.4 of the AEWA Action Plan requires the Agreement Secretariat, in coordination with the Technical Committee and the Parties, to prepare a series of seven international reviews on the implementation of the Action Plan. These reviews shall be prepared at different frequencies, as per paragraph 7.5, and shall be submitted to the Meeting for the Parties (MOP) for consideration.

Amongst these seven international reviews is the Report on the conservation status of migratory waterbirds in the Agreement area (aka Conservation Status Report - CSR). This review has been regularly produced and submitted to each session of MOP so far¹⁰. The last four editions follow an enhanced format with increased analytical content.

Wetlands International was contracted by the UNEP/AEWA Secretariat in August 2020 to produce the 8th edition of the Conservation Status Report. This edition used the reports produced by Andrea Angel and Ross Wanless, on behalf of the Global Seabird Group of BirdLife International, on the status of 'tropical' seabirds and the status update produced by Tim Dodman for the CSR6, the report on the Status of coastal waterbird populations in the East Atlantic Flyway produced by Marc van Roomen et al. (2017). With support from Germany and the EU NGO Grant, Wetlands International has contracted Birds Russia, the Association for the Conservation of Biodiversity of Kazakhstan, the Uzbekistan Society for the Protection of Birds and Eldar Rustamov (Turkmenistan) to produce national population size estimates for selected breeding AEWA populations in their respective countries. The Rubicon Foundation led the assessment of the status of other populations.

Executive summary: This section includes the key conclusions of the report concerning the available knowledge about the status of waterbird populations and the geographic areas that deserve special attention because of the high number or proportion of declining populations. It also contains a summary of the key policy relevant recommendations.

Part 1: summarises the taxonomic and geographic patterns of waterbird populations included into the Agreement.

Part 2: summarises the information concerning population size estimates and their taxonomic and geographic patterns.

Part 3: summarises the information concerning population trends, their patterns by taxonomic groups and geographic areas.

Part 4: summarises the Red List status information for the species listed on Annex 2 of the Agreement.

Part 5: reports the current status of the AEWA Strategic Plan 2019-2027 indicators against the 2018 baseline.

Annex 1: contains the table documenting the population sizes and trends of waterbird populations included into the agreement. The same information is also available on the <u>Waterbird Population Estimates Portal</u>. Instructions on how to access the data and additional background documents can be found <u>here</u>.

Annex 2: AEWA populations with only "Best guess" population estimates by flyway groups

Annex 3: AEWA populations with "No idea" and "Poor" trend quality by flyway groups

¹⁰ Its seven previous editions are available on the AEWA web site under Meeting of the Parties: http://www.unep-aewa.org/en/meetings/meetings-of-parties

Annex 4: AEWA populations in rapid short-term decline by flyway group

Annex 5: AEWA populations in long-term decline by flyway group

Annex 6: List of national PECBMS coordinators

Annex 7: List of current national IWC coordinators

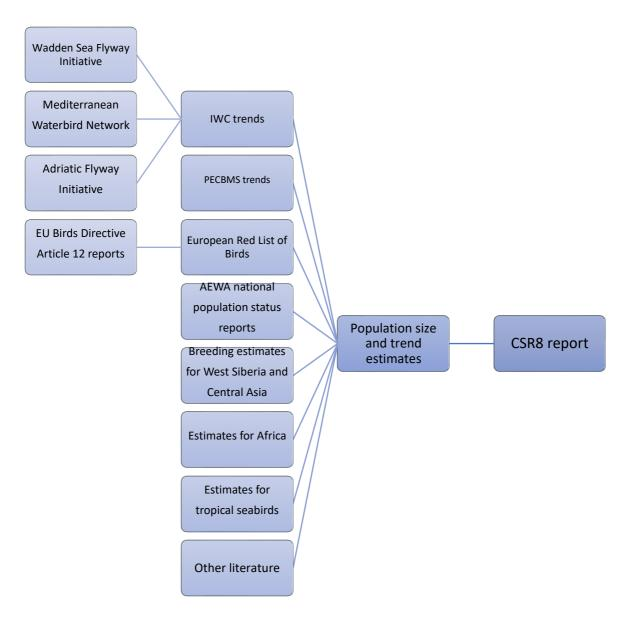


Figure 1. Audit trail of population size and trend data used in CSR8. Assessments are documented in the CSR8 entries of the WPE Portal. Original analyses or further references are available in the data sources.

Part 1. Taxonomic and geographic patterns of migratory waterbird populations included in the Agreement

Just over half of all AEWA populations belong to only three families

With the changes approved by the AEWA Standing Committee intersessionally, as mandated by MOP7, the Agreement includes 560 populations of 255 species. This means that the total number of AEWA populations has increased by 4 populations compared to the Table 1 adopted by MOP7.

The 560 populations belong to 27 waterbird families of 11 orders: Ducks, Geese, Swans (Anatidae), Grebes (Podicipedidae), Flamingos (Phoenicopteridae), Tropicbirds (Phaethontidae), Rails, Gallinules, Coots (Rallidae), Cranes (Gruidae), Loons (Gaviidae), Penguins (Spheniscidae), Storks (Ciconiidae), Ibises, Spoonbills (Therskiornithidae), Herons (Ardeidae), Shoebill (Balaenicipitidae), Pelicans (Pelicanidae), Frigatebirds (Fregatidae), Gannets, Boobies (Sulidae), Cormorants (Phalacrocoracidae), Thick-knees (Burhinidae), Egyptian Plover (Pluvianidae), Oystercatchers (Haematopodidae), Avocets, Stilts (Recurvirostridae), Plovers (Charadriidae), Sandpipers, Snipes, Phalaropes (Scolopacidae), Crab-plover (Dromadidae), Coursers, Pratincoles (Glareolidae), Gulls, Terns, Skimmers (Laridae), Skuas (Stercorariidae) and Auks (Alcidae). The largest families are the Ducks, Geese, Swans (Anatidae): 132 populations (23%), Gulls, Terns, Skimmers (Laridae, 90 populations, 16%) and Sandpipers, Snipes, Phalaropes (Scolopacidae, 71 populations, 13%). Together, these three families represent just over half of the AEWA populations (Figure 2).

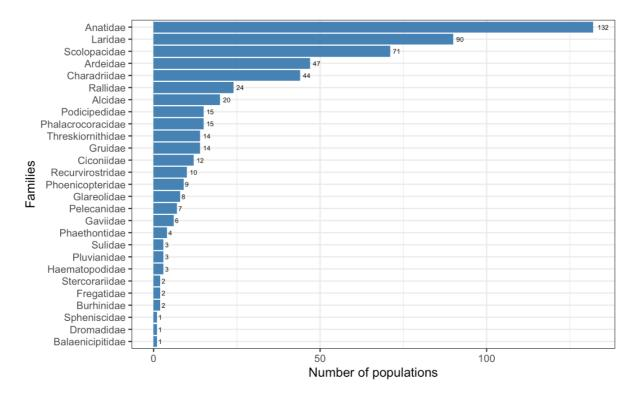


Figure 2. Number of AEWA populations per family.

70% of all AEWA populations breed in the Palearctic and 61% of all AEWA populations occur (also) in Sub-Saharan Africa

The AEWA populations are classified into multi-species flyway groups following the approach introduced in the 5th edition of the AEWA Conservation Status Report. This distinguishes amongst populations that remain in a single terrestrial ecoregion throughout their annual cycle, such as the Nearctic, the Western Palearctic or the Afrotropic, and populations that migrate from the Palearctic or Nearctic to the Afrotropical or the Indomalayan ecoregions.

393 populations (70% of all AEWA populations) breed in the Palearctic ecoregion. Nearly half of them (187 populations) migrate to the Afrotropical ecoregion. 161 populations (29%) are Intra-African migrants (Figure 3).



Figure 3. Number of AEWA populations by flyway groups. Upper row, from left to right: Nearctic and Western Palearctic flyways: Atlantic, Black Sea and Mediterranean, Central and Southwest Asian. Middle row from left to right: intercontinental flyways: East Atlantic, Sahelian, West Asia – East African, Central Asian. Bottom row, from left to right: Afrotropical flyways: Western and Central African, Sub-Saharan, Eastern and Southern African.

Part 2. Population sizes

More than two-thirds of the population size estimates are based on monitoring

As in earlier editions of the CSR, the quality of population size estimates was assessed. The quality assessments (Table 1) are equivalent to the method categories in the EU Birds Directive Article 12 and the AEWA population status reporting.

Table 1. Population size estimate quality categories

| Category | Description |
|----------------|---|
| No estimate | No population estimate is available at all |
| Best guess | The population estimate is based on very little survey data |
| Expert opinion | The population estimate is based on incomplete survey data and expert |
| | knowledge was used to account for missing data |
| Census based | The population estimate is based on almost complete survey or statistically |
| | robust estimates |

The population size estimate of 108 populations (19%) is based on full census or statistically robust estimates. For another 50% of all AEWA populations, the estimate is based on incomplete survey data (expert opinion). For 31% of the populations, the estimate is based on very incomplete surveys (see Annex 2) and for only 1% of the populations there is no estimate (Figure 4). This represents marginal improvement compared to the CSR7 (15%, 51%, 32% and 2%, respectively).

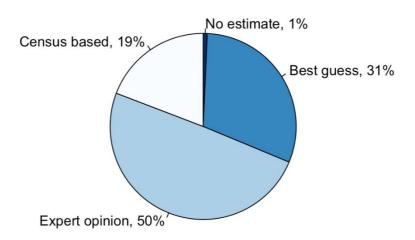


Figure 4. Quality of population size estimates.

More systematic surveys and reporting are needed in the Asian and African parts of the Agreement Area

Most of the population size estimates are based on complete or somewhat incomplete surveys (expert opinion) in the Nearctic, in the Atlantic as well as in the Black Sea and Mediterranean flyways in the Western Palearctic but also in the East Atlantic and Sahelian flyways (Figure 5). Most population estimates are based on very limited surveys (best guess) in Central and Southwest Asian, the West Asia – East African and Central Asian flyways and all three Intra-African flyways. Producing high quality population size estimates seems to be particularly challenging for populations that belong to the Sub-Saharan African flyway group. This is related to both capacity and security issues. The proportion of populations with estimates based on very incomplete surveys is also relatively large in the Atlantic flyway group in the Western Palearctic. This is because of the challenges of monitoring certain high Arctic populations.

Populations still with only best guess estimate are listed in Annex 2.



Figure 5. Quality of population size estimates by flyway groups. Flyway groups as on Figure 3. Colour codes from darkest to lightest blue: no estimate, best guess, expert opinion and census based.

Cryptic and dryland species are still poorly monitored

As in CSR7, families with a higher-than-average proportion of only best guess population size estimates includes the Ibises, Spoonbills (*Threskiornithidae*), the Avocets, Stilts (*Recurvirostridae*), the Herons (*Ardeidae*), the Skuas (*Stercorariidae*), the Coursers, Pratincoles (*Glareolidae*), the Loons (*Gaviidae*), the Plovers (*Charadriidae*), the Rails, Gallinules, Coots (*Rallidae*), the Egyptian Plover (*Pluvianidae*), the Thick-knees (*Burhinidae*) and the Shoebill (*Balaenaciptidae*). A common characteristic of these groups is that they include large numbers of species with cryptic behaviour and/or are associated with habitats not covered well by traditional multispecies surveys, especially in Africa. This underlines the importance of designing and setting up adequate monitoring schemes for all AEWA populations.

On the other hand, the Gannets, Boobies (*Sulidae*), the Flamingos (*Phoenicopteridae*), the Cranes (*Gruidae*), the Cormorants (*Phalacrocoracidae*), the Auks (*Alcidae*), the Penguins (*Spheniscidae*), the Crab-plover (*Dromadidae*) and especially the geese and swans amongst the *Anatidae* have a higher proportion of populations whose estimates are based on complete census (Figure 6).

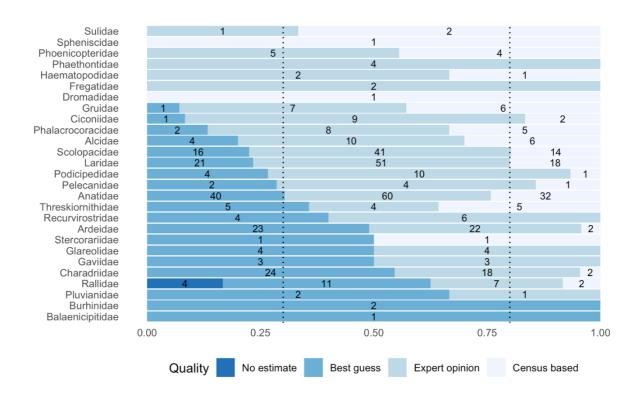


Figure 6. Quality of population estimates by family. The dotted line to the left indicates the overall proportion of populations with best guess estimates. The dotted line to the right indicates the overall proportion of populations with expert opinion estimates.

More than half of the AEWA populations have fewer than 100,000 individuals

More than half of the AEWA populations are relatively small and have fewer than 100,000 individuals (Figure 7). 149 populations fall in the class of 25,000 – 100,000 individuals and would qualify under Category 1 of Column B or in Category 3 of Column A depending on other factors of vulnerability. 54 populations are in the size class 10,000 - 25,000 individuals and 96 in the class of <10,000 individuals. This means that these populations would qualify for Categories 2 and 1c of Column A, respectively. However, another 259 populations, nearly half of all AEWA populations, are larger than 100,000 individuals and 62 (11%) even exceed 1 million individuals.

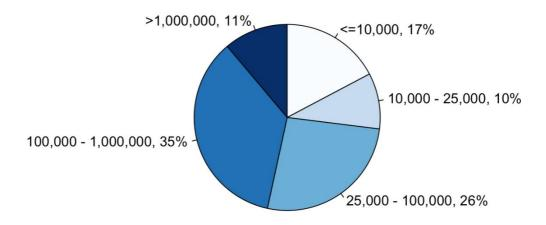


Figure 7. AEWA populations by size classes (in individuals).

Only four populations have no population size estimates (Table 2), which is less than half of the number of populations with no estimates in CSR7. These are all somewhat cryptic rail or crake species (*Rallidae*). Three of these are African populations. The Buff-spotted Flufftail (*Sarothrura elegans*) is widely distributed in Central, Eastern and Southern Africa. Its range overlaps that of the African Rail (*Rallus caerulescens*), the other African rail species with no estimates at all.

Table 2. AEWA populations with no population size estimates

| Species | Population |
|---------------------|---|
| Sarothrura elegans | elegans, NE, Eastern & Southern Africa |
| Sarothrura elegans | reichenovi, S West Africa to Central Africa |
| Rallus aquaticus | korejewi, Western Siberia/South-west Asia |
| Rallus caerulescens | Southern & Eastern Africa |
| | |

Part 3. Population trends

Trends were assessed for two time periods: (a) the most recent available 10 years (short-term) and (b) the long-term (3-generations). The quality of short-term trend estimates was assessed following the scoring system developed by the International Wader Study Group¹¹. The categories are defined in Table 3.

Table 3. Trend quality categories

| Category | Description |
|-------------|--|
| No idea: | No monitoring at international scale in either breeding or wintering periods. Trends are unknown (no data) or uncertain (trend direction cannot be established). |
| Poor: | Some international monitoring in either breeding or wintering periods although inadequate in quality or scope. Trends assumed through partial information. |
| Reasonable: | International monitoring in either breeding or wintering periods that is adequate in quality or scope to track direction of population changes. |
| Good: | International monitoring in either breeding or wintering periods that is adequate in quality or scope to track direction of population changes with defined statistical precision. |

The trend quality was good for 115 populations (20%), reasonable for 285 populations (51%), poor for 115 populations (21%) and no idea for 46 populations (8%) (see Annex 3). This means that the short-term (10-year) trend can be established for almost three-quarter of the populations based on international monitoring (Figure 8). This is a significant improvement compared to CSR7 (9%, 39%, 38% and 14% respectively).

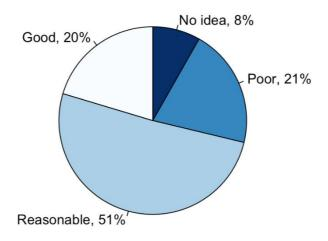


Figure 8. Short-term trend estimates quality of AEWA populations.

-

¹¹ See International Wader Studies No. 15 (URL: http://www.waderstudygroup.org/pubs/iws15.php).

Development of systematic monitoring of AEWA populations remains a pressing issue in Africa and Asia

As with population size estimates, the best population trend estimates are available from the Black Sea and Mediterranean as well as from the East Atlantic flyways, followed by the Atlantic flyway of the Western Palearctic (Figure 9). The highest proportions of populations with no trend information are in the three Intra-African flyways, in the Central Asian, the West Asia – East African and in the Central and Southwest Asian flyways. Within Africa, the share of populations with reasonable trend estimates is higher in Eastern and Southern Africa than in Western and Central African and Sub-Saharan African flyways.

Populations with "No idea" and "Poor" trend quality are listed in Annex 3.



Figure 9. Trend estimates quality by flyway group. Flyway groups as on Figure 3. Colour codes from darkest to lightest blue: no idea, poor, reasonable and good (see Table 3).

Waterbird monitoring is also needed in the breeding season

Families with above average numbers of "Poor" or "No idea" quality population trends include the Shoebill (*Balaenicipitade*), the Thick-knees (*Burhinidae*), the Tropicbirds (*Phaethontidae*), the Egyptian Plover (*Pluvianidae*), the Loons (*Gaviidae*), the Coursers, Pratincoles (*Glareolidae*), the Rails, Gallinules, Coots (*Rallidae*), the Frigatebirds (*Fregatidae*), the Skuas (*Stercorariidae*), the Herons (*Ardeidae*), the Gulls, Terns, Skimmers (*Laridae*), the Auks (*Alcidae*), the Gannets, Boobies (*Sulidae*), the Cranes (*Gruidae*) and the Plovers (*Charadriidae*). These are mostly families of seabirds often breeding on remote islands, nomadic or cryptic species that are not well monitored by generic monitoring schemes such as the International Waterbird Census.

On the other hand, families that can be well monitored in the framework of generic schemes, such as sandpipers (*Scolopacidae*), ducks, geese and swans (*Anatidae*), storks (*Ciconiidae*), grebes (*Podicipedidae*), etc. have mostly "Reasonable" or "Good" quality trend estimates (Figure 10).

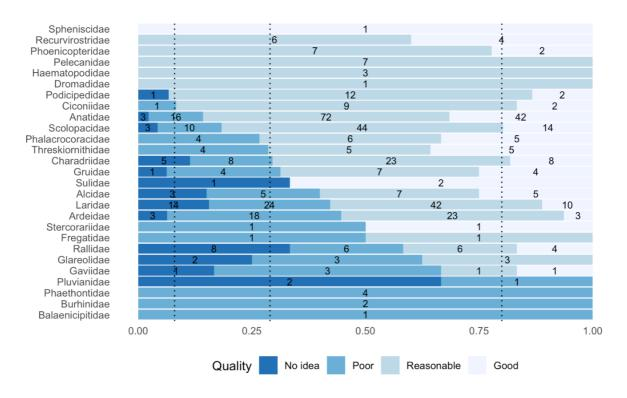


Figure 10. Trend estimates quality by family. Dotted lines from left to right represent the overall proportion of populations with trend qualities no idea, poor and reasonable.

The short-term trend is known for 480 populations (86% of all AEWA populations¹²). 197 populations (41% of all populations with known trends) are decreasing, 141 populations (29%) are stable or fluctuating and 142 populations (30%) are increasing (Figure 11). This means that both the proportion of populations that decrease and the proportion of populations that increase has slightly increased compared to CSR7, while the proportion of stable populations has decreased. While in CSR7, 36% more populations have declined than increased, this ratio has increased to 40% now. It is almost back to the level in 1999 (42%, i.e. CSR1) and to the level in 2008 (41%, i.e. at the start of the AEWA Strategic Plan 2008-2018).

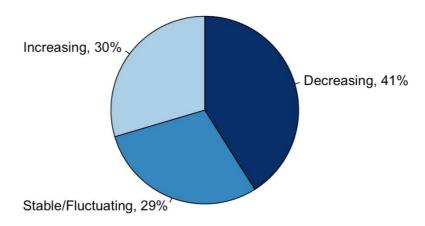


Figure 11. Short-term population trend direction of AEWA populations.

-

¹² This figure excludes populations with unknown and uncertain trends.

Populations in the eastern part of the Agreement Area are faring worse than in the western part

The highest proportion of populations with decreasing trend in the short-term can be found in the Central and Southwest Asian, Eastern and Southern African and Sub-Saharan African flyways (Figure 12).

The highest proportion of populations with increasing short-term trend can be found in Western and Central African, in the Nearctic, Central Asian flyways and in the Atlantic part of the Palearctic followed by the Black Sea and Mediterranean, Sahelian and East Atlantic flyways.



Figure 12. Short-term trend direction by flyway groups. Flyway groups as in Figure 3. Colour codes from darkest to lightest blue: decreasing, stable/fluctuating and increasing.

Waterbird families where all AEWA populations with a known trend are decreasing in the short-term include the Shoebill (*Balaenicipitidae*), the Coursers, Pratincoles (*Glareolidae*) and Penguins (*Spheniscidae*). These are typically small families. More than half of the AEWA populations are decreasing amongst the Loons (*Gaviidae*), the Cranes (*Gruidae*), the Rails, Gallinules, Coots (*Rallidae*), the Sandpipers, Snipes, Phalaropes (*Scolopacidae*) and the Ibises, Spoonbills (*Threskiornithidae*). The families with above average proportion of decreasing populations also include the Thick-knees (*Burhinidae*), the Storks (*Ciconidae*), the Grebes (*Podicipedidae*), the Gannets (*Sulidae*), the Plovers (*Charadriidae*) and the Pelicans (*Pelecanidae*).

Above average proportion of increasing populations can be found amongst the Egyptian Plover (*Pluvianidae*), the Auks (*Alcidae*), the Avocets, Stilts (*Recurvirostridae*), Gannets, Boobies (*Sulidae*), the Flamingos (*Phoenicopteridae*), the Thick-knees (*Burhinidae*), the Pelicans (*Pelecanidae*), the Storks (*Ciconidae*), Ibises, Spoonbills (*Threskiornithidae*), the Ducks, Geese, Swans (*Anatidae*), the Herons (*Ardeidae*) and the Cormorants (*Phalacrocaricidae*) (Figure 13).

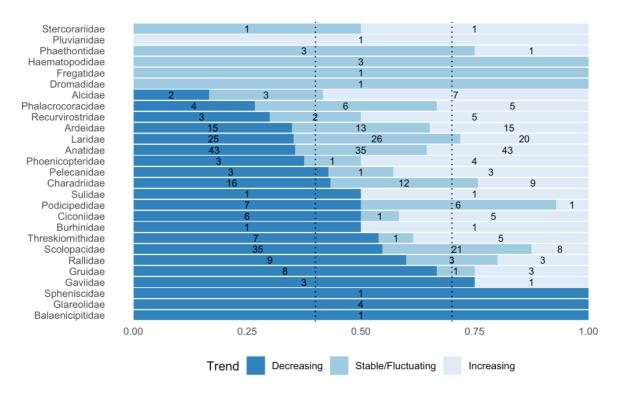


Figure 13. Short-term trend direction of AEWA populations by family. Dotted lines from left to right represent the overall proportion of populations with decreasing and stable/fluctuating short-term trends.

At MOP7, the AEWA Parties agreed to introduce a new category to classify populations in rapid short-term decline in Categories 3e and 2e of Column A and B, respectively. Populations are considered to be in rapid short-term decline if the population growth rate over the last 10 years indicates that the population declines at a rate equivalent to 30% over three generations.

In total, 115 populations (20% of all AEWA populations) are in rapid short-term decline (see Annex 4). Almost half of these populations are larger than 100,000 individuals and, therefore, would qualify under the criterion for Category 2e of Column B. 25 populations (22% of the 115 populations) are in the size class of 25,000 - 100,000 individuals and would qualify for listing in Category 3e of Column A. 15 populations (13%) in the size class of 10,000 - 25,000 individuals and 19 populations (16%) are smaller than 10,000 individuals (Figure 14). These would be classified in Categories 2 and 1c of Column A irrespective of their population trend. The proportions of populations in rapid short-term decline is slightly higher in the 10,000 - 25,000, 25,000 - 100,000 and in the 100,000 - 1,000,000 individuals size classes, slightly smaller in the >1,000,000 individuals size class and the same in the <=10,000 individuals size class than the proportions of all AEWA populations in these classes (see Figure 7 for comparison).

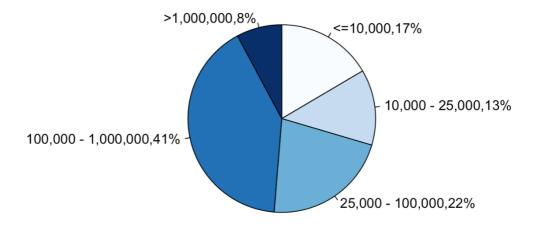


Figure 14. Populations in rapid short-term decline by size classes.

The highest proportion of populations in rapid short-term decline is amongst the Cranes and the Avocets, Stilts

Above average proportion of the populations of the Avocets, Stilts (*Recurvirostridae*), the Cranes (*Gruidae*), the Loons (*Gaviidae*), the Flamingos (*Phoenicopteridae*), the Gannets, Boobies (*Sulidae*), the Pelicans (*Pelicanidae*), the Ibises, Spoonbills (*Therskiornithidae*), the Sandpipers, Snipes, Phalaropes (*Scolopacidae*) and the Duck, Geese, Swans (*Anatidae*) are in rapid short-term decline.

The highest number of populations in rapid short-term decline belong to the Ducks, Geese, Swans (*Anatidae*), Sandpipers, Snipes, Phalaropes (*Scolopacidae*) as well as gulls and terns (*Laridae*) (Figure 15).

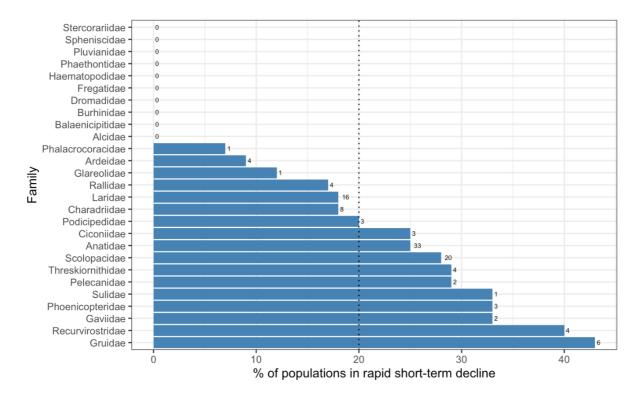


Figure 15. Proportion of populations in rapid short-term decline by family. Numbers indicate the number of populations in rapid short-term decline. The dotted line indicates the overall average proportion of populations in rapid short-term decline

The highest proportion of AEWA populations in rapid short-term decline are in the Sub-Saharan African, Central and Southwest Asian and in the Eastern and Southern African flyways

The largest number of populations in rapid short-term decline can be found in the Eastern and Southern African flyway (27 populations) followed by 17 populations in the Atlantic flyway and 14 populations in the Central and Southwest Asian flyway in the Western Palearctic and 12 populations in the West Asia – East African flyway. 10 populations are in rapid short-term decline in each of the Sub-Saharan African, Sahelian and Black Sea and Mediterranean flyways. 8 populations are in rapid short-term decline in the East Atlantic flyway, 6 populations in the Western and Central African one and only 1 in the Central Asian flyways. No populations are in rapid short-term decline in the Nearctic (Figure 16).

AEWA populations in rapid short-term decline are listed in Annex 4 for each flyway group.



Figure 16. Proportion of populations in rapid short-term decline by flyway groups. Flyway groups as in Figure 3. Numbers indicate the proportions of all populations in the flyway group. The size of the circles indicates the number of populations in rapid short-term decline (see text above).

Almost half of the AEWA populations are in long-term decline

Long-term decline exceeding 10% over 10 years or three generations, whichever one is the longer, qualifies AEWA populations for listing in Categories 3c and 2c of Columns A and B, respectively. The mean generation length of species listed on Annex 2 of AEWA is 7.33 years, which means that the average length of the three-generations-periods is 22 years.

There is information on the long-term trend direction for 495 populations (88% of all AEWA populations). 167 populations (34% of the populations with known long-term trend) have been increasing, 113 (23%) have been stable/fluctuating and 215 (43%) have been declining (see Annex 5) (Figure 17). This means that 29% more populations have been declining than increasing in the long-term. This ratio between the decreasing and increasing long-term trends is somewhat more positive than the short-term trends.

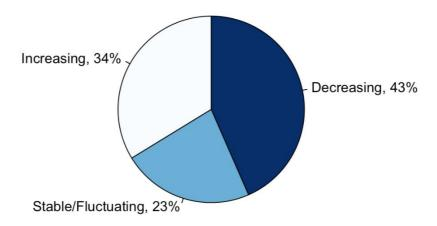


Figure 17. AEWA populations by their long-term trend.

The highest proportion of populations in long-term decline are also in the eastern part of the Agreement Area

The highest proportion of AEWA populations have increased in the Nearctic region, the Western and Central African Flyway and in the Atlantic Flyway of the Western Palearctic. They are followed by the Black Sea and Mediterranean, the East Atlantic, the Sahelian and the Central Asian flyways.

The proportion of populations in long-term decline is highest in Central and Southwest Asian, Southern and Eastern African, Sub-Saharan Africa and in the West Asia – East African flyway (Figure 18).

This geographic pattern is similar to the short-term trend (Figure 11). AEWA populations in long-term decline are listed in Annex 5.



Figure 18. Long-term population trends by flyways. Flyway groups as in Figure 3. Colour codes from darkest to lightest blue: decreasing, stable/fluctuating and increasing.

The status of the Shoebill, the Penguins, the Cranes, the Coursers, Pratincoles, the Loons, the Rails, Gallinules, Coots and the Sandpipers, Snipes, Phalaropes has been deteriorating more than other groups

Apart from the two families, the Shoebill (*Balaenicipitidae*) and the Penguins (*Spheniscidae*) each with only a single population listed in Table 1, more than half of the populations of the Rails, Gallinules, Coots (*Rallidae*), the Coursers, Pratincoles (*Glareolidae*), the Oystercatchers (*Haematopodidae*), the Cranes (*Gruidae*), the Loons (*Gaviidae*) and Sandpipers, Snipes, Phalaropes (*Scolopacidae*) have been decreasing in the long-term. Higher-than-average proportion of populations have declined also amongst the Thick-knees (*Burhinidae*), the Frigatebirds (*Fregatidae*), the Egyptian Plover (*Pluvianidae*), the Gannets, Boobies (*Sulidae*), the Grebes (*Podicipedidae*) and Ducks, Geese, Swans (*Anatidae*) (Figure 19).

Higher-than-average proportion of populations have been increasing in the long-term amongst the Crabplover (*Dromadidae*), Avocets, Stilts (*Recurvirostridae*), the Pelicans (*Pelecanidae*), the Flamingos (*Phoenicopteridae*), the Ibises, Spoonbills (*Threskiornithidae*), the Thick-knees (*Burhinidae*), the Gannets, Boobies (*Sulidae*), the Skuas (*Stercorariidae*), the Egyptian Plover (*Pluvianidae*), the Auks (*Alcidae*), the Storks (*Ciconidae*), the Cormorants (*Phalacrocoracidae*), the Loons (*Gaviidae*), the Herons (*Ardeidae*), the Ducks, Geese, Swans (*Anatidae*) and the Cranes (*Gruidae*).

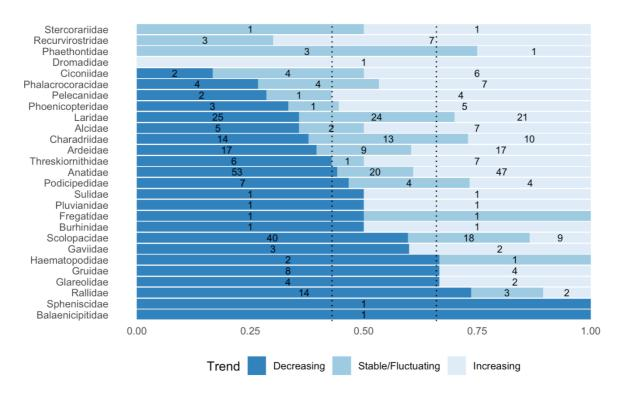


Figure 19. Long-term trend direction by family. Dotted lines from left to right represent the overall proportion of populations with decreasing and stable/fluctuating long-term trends.

Part 4. Species of global conservation concern

Based on the 2020 IUCN Red List update, 203 Least Concern, 19 Near Threatened, 20 Vulnerable, nine Endangered and four Critically Endangered species are listed in Annex 2 of AEWA. Hence, 33 (13%) of the AEWA species are considered globally threatened (the last three of these categories) and 52 species (20%) are of global conservation concern (globally threatened and Near Threatened) (Figure 20, Tables 4 and 5).

Since CSR7, the number of globally threatened species has increased by two. One of the newly recognised globally threatened species is the Black-legged Kittiwake (*Rissa tridactyla*) that was Least Concern before. The other one is the Audouin's Gull (*Larus audouinii*). This species was recognised as Near Threatened in 2004 and downgraded to Least Concern in 2015 following a strong population increase. It has been upgraded to Vulnerable in 2020 following large declines at its main breeding site in Spain.

One Critically Endangered species, the Northern Bald Ibis (*Geronticus eremita*), was downgraded to Endangered. It is subject of an AEWA International Single Species Action Plan with an AEWA International Working Group.

Two Near Threatened species, the African Oystercatcher (*Haematopus moquini*) and White-eyed Gull (*Larus leucophthalmus*), were downgraded to Least Concern. Hence, the overall number of Threatened and Near Threatened species listed on Annex 2 of AEWA has not changed compared to CSR7.

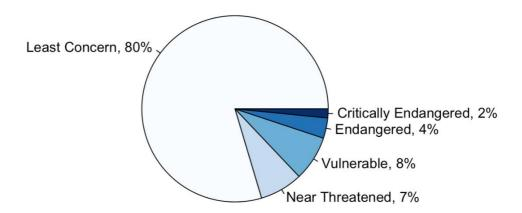


Figure 20. Global Red List status of species listed in Annex 2 of AEWA.

Table 4. Globally Threatened species listed on Annex 2 of AEWA as of January 2021

Critically Endangered

| English name | Scientific name | Action Plan | Year |
|------------------------|---------------------------|-----------------------------|------|
| Slender-billed Curlew | Numenius tenuirostris | CMS/ Bern/ EU ¹³ | 1994 |
| White-winged Flufftail | Sarothrura ayresi | CMS/AEWA ¹⁴ | 2008 |
| Siberian Crane | Leucogeranus leucogeranus | CMS ¹⁵ | 2010 |
| Sociable Lapwing | Vanellus gregarius | CMS/AEWA ¹⁶ | 2012 |

Endangered

| English name | Scientific name | Action Plan | Year |
|-----------------------|-------------------------|---------------------------|------|
| Madagascar Pond-heron | Ardeola idae | CMS/AEWA ¹⁷ | 2008 |
| Grey Crowned Crane | Balearica regulorum | $AEWA^{18}$ | 2015 |
| African Penguin | Spheniscus demersus | AEWA* | 2015 |
| Northern Bald Ibis | Geronticus eremita | AEWA ¹⁹ | 2015 |
| Cape Gannet | Morus capensis | AEWA* | 2015 |
| Cape Cormorant | Phalacrocorax capensis | AEWA* | 2015 |
| Bank Cormorant | Phalacrocorax neglectus | AEWA* | 2015 |
| White-headed Duck | Oxyura leucocephala | CMS/AEWA/EU ²⁰ | 2018 |
| Great Knot | Calidris tenuirostris | <u>-</u> | |

^{*:} AEWA International Multi-species Action Plan for the Conservation of Benguela Current Upwelling System Coastal Seabirds²¹

Vulnerable

| English name | Scientific name | Action Plan | Year |
|----------------------------|-----------------------------|-----------------------|------|
| Audouin's Gull | Larus audouinii | Bern/EU ²² | 1996 |
| Steller's Eider | Polysticta stelleri | EU^{23} | 1997 |
| Marbled Teal | Marmaronetta angustirostris | EU^{24} | 2008 |
| Lesser White-fronted Goose | Anser erythropus | AEWA ²⁵ | 2008 |

¹³ https://www.cms.int/slender-billed-curlew/en/documents/action-plans

aewa.org/sites/default/files/document/aewa mop7 24 draft rev cms aewa eu issap whd en 1.pdf

 $^{^{14}\,\}underline{\text{https://www.unep-aewa.org/en/publication/international-single-species-action-plan-conservation-white-winged-flufftail-ts-no-38cms}$

¹⁵ https://www.cms.int/siberian-crane/en/documents/action-plans

¹⁶ https://www.unep-aewa.org/en/publication/international-single-species-action-plan-conservation-sociable-lapwing-ts-no-47

 $^{^{17}\,\}underline{\text{https://www.unep-aewa.org/en/publication/international-single-species-action-plan-conservation-madagascar-pond-heron-ts-no-39}$

¹⁸ https://www.unep-aewa.org/en/publication/international-single-species-action-plan-conservation-grey-crowned-crane-ts-no-59

¹⁹ https://www.unep-aewa.org/sites/default/files/publication/unep aewa ts55 rev issap nbi.pdf

²⁰ https://www.unep-

²¹ https://www.unep-aewa.org/en/publication/international-multi-species-action-plan-conservation-benguela-current-upwelling-system

²² https://ec.europa.eu/environment/nature/conservation/wildbirds/action_plans/docs/laurus_audouinii.pdf

https://ec.europa.eu/environment/nature/conservation/wildbirds/action_plans/docs/polysticta_stelleri.pdf

²⁴https://ec.europa.eu/environment/nature/conservation/wildbirds/action_plans/docs/marmaronetta_angustirostris.pdf

 $[\]frac{s.pdf}{^{25}} \\ \underline{\text{https://www.unep-aewa.org/en/publication/international-single-species-action-plan-conservation-lesser-white-fronted-goose-western}$

| Maccoa Duck | Охуига тассоа | AEWA ²⁶ | 2008 |
|------------------------|----------------------------|-----------------------|------|
| Red-breasted Goose | Branta ruficollis | AEWA/EU ²⁷ | 2012 |
| Slaty Egret | Egretta vinaceigula | $AEWA^{28}$ | 2012 |
| Shoebill | Balaeniceps rex | AEWA ²⁹ | 2013 |
| Long-tailed Duck | Clangula hyemalis | $AEWA^{30}$ | 2015 |
| Damara Tern | Sternula balaenarum | AEWA* | 2015 |
| Velvet Scoter | Melanitta fusca | AEWA/EU ³¹ | 2018 |
| Black-legged Kittiwake | Rissa tridactyla | CAFF ³² | 2020 |
| Common Pochard | Aythya ferina | _ | |
| Horned Grebe | Podiceps auritus | _ | |
| Black Crowned Crane | Balearica pavonina | _ | |
| Wattled Crane | Bugeranus carunculatus | _ | |
| Blue Crane | Anthropoides paradiseus | _ | |
| Socotra Cormorant | Phalacrocorax nigrogularis | _ | |
| Madagascar Pratincole | Glareola ocularis | | |
| Atlantic Puffin | Fratercula arctica | _ | |

Table 5. Globally Near Threatened species listed on Annex 2 of AEWA as of January 2021

| English name | Scientific name | Action Plan | Year |
|-------------------------|----------------------|-----------------------------|------|
| Black-winged Pratincole | Glareola nordmanni | AEWA/Bern ³³ | 2004 |
| Great Snipe | Gallinago media | AEWA/Bern/EU ³⁴ | 2004 |
| Ferruginous Duck | Aythya nyroca | CMS/AEWA ³⁵ | 2005 |
| Lesser Flamingo | Phoeniconaias minor | CMS/AEWA ³⁶ | 2008 |
| Black-tailed Godwit | Limosa limosa | AEWA/EU ³⁷ , EU° | 2008 |
| Crowned Cormorant | Microcarbo coronatus | AEWA* | 2015 |
| Eurasian Curlew | Numenius arquata | AEWA ³⁸ , EU° | 2015 |

²⁶ https://www.unep-aewa.org/en/publication/international-single-species-action-plan-conservation-maccoaduck-ts-no-14

duck-ts-no-14

27 https://www.unep-aewa.org/en/publication/international-single-species-action-plan-conservation-red-breasted-goose-ts-no-46

 $[\]frac{28}{\text{https://www.unep-aewa.org/en/publication/international-single-species-action-plan-conservation-slaty-egretts-no-43}$

²⁹ https://www.unep-aewa.org/en/publication/international-single-species-action-plan-conservation-shoebill-ts-no-51

³⁰ https://www.unep-aewa.org/en/publication/international-single-species-action-plan-conservation-long-tailed-duck-ts-no57

³¹ https://www.unep-aewa.org/en/publication/international-single-species-action-plan-conservation-velvet-scoter-w-siberia-n-europenw

³² https://caff.is/strategies-series/526-international-black-legged-kittiwake-conservation-strategy-and-action-plan

³³ https://www.unep-aewa.org/sites/default/files/publication/ts4 bw pratincole 0.pdf

 $[\]frac{34}{\rm https://www.unep-aewa.org/en/publication/international-single-species-action-plan-conservation-great-snipe-ts-no-5}$

³⁵ https://www.unep-aewa.org/en/publication/international-single-species-action-plan-conservation-ferruginous-duck-ts-no-7

 $[\]frac{36}{https://www.unep-aewa.org/en/publication/international-single-species-action-plan-conservation-lesser-flamingo-ts-no-34cms-no-18$

³⁷ https://www.unep-aewa.org/en/publication/international-single-species-action-plan-conservation-black-tailed-godwit-ts-no-37

 $[\]frac{38}{\rm https://www.unep-aewa.org/en/publication/international-single-species-action-plan-conservation-eurasian-curlew-ts-no-58}$

| Dalmatian Pelican | Pelecanus crispus | CMS/AEWA/EU/EAAFP ³⁹ | 2018 |
|------------------------|-----------------------|---------------------------------|---------------|
| Eurasian Oystercatcher | Haematopus ostralegus | EU° | 2018 |
| Northern Lapwing | Vanellus vanellus | EU° | 2018 |
| Common Eider | Somateria mollissima | (AEWA) | $(2021)^{40}$ |
| Yellow-billed Loon | Gavia adamsii | _ | |
| Chestnut-banded Plover | Charadrius pallidus | _ | |
| Bar-tailed Godwit | Limosa lapponica | _ | |
| Red Knot | Calidris canutus | _ | |
| Curlew Sandpiper | Calidris ferruginea | _ | |
| African Skimmer | Rynchops flavirostris | - | |
| Armenian Gull | Larus armenicus | - | |
| Razorbill | Alca torda | - | |

^{°:} EU International Multi-Species Action Plan for the Conservation of Breeding Waders in Wet Grassland Habitats in Europe⁴¹

³⁹ https://www.unep-aewa.org/sites/default/files/document/aewa_mop7_25cms_aewa_eu_issap_dp_en.pdf
40 To be submitted to MOP8 for approval.
41 https://www.unep-aewa.org/en/document/eu-international-multi-species-action-plan-conservation-breedingwaders-wet-grassland

The proportion of populations that belong to a species of global conservation concern is highest in Eastern and Southern Africa

The proportion of populations that belong to a species of global conservation concern is by far the highest in Eastern and Southern Africa, followed by Central and Southwest Asia and the Atlantic and Black Sea – Mediterranean flyways in the Western Palearctic. Importantly, apart from AEWA, no other international treaty exists in the first two flyways mentioned above to facilitate the recovery of these waterbird populations. Contrary to other flyways, most of the species associated with Eastern and Southern Africa are restricted to that region and do not occur elsewhere. Tables 4 and 5 show that the largest number of globally threatened species without an action plan (such as the Wattled Crane, Blue Crane and Madagascar Pratincole) are also associated with this region (Figure 21).

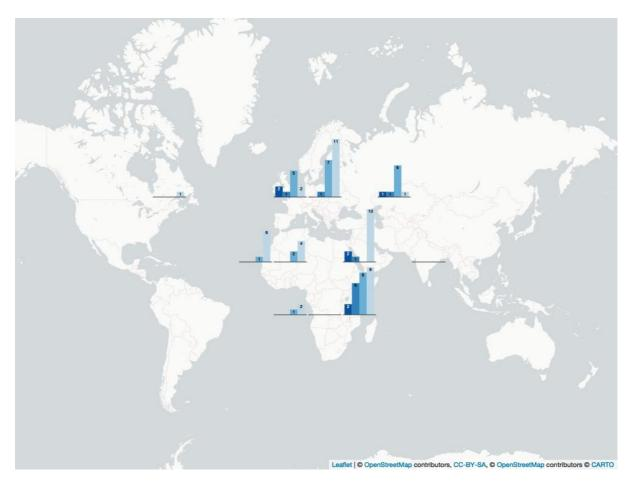


Figure 21. Number of populations of species of global conservation concern by flyway. Flyway groups as in Figure 3. Colour codes from darkest to lightest blue: Critically Endangered, Endangered, Vulnerable and Near Threatened.

Part 5. Strategic plan indicators

The AEWA Strategic Plan 2019-2027 contains 5 purpose level indicators:

- P1. At least 75% of AEWA populations with known trends show a stable or increasing trend.
- P2. At least 55% of 'priority' populations (as established in 2018) show a stable or increasing trend.
- P3. At least 60% of populations with unfavourable conservation status in 2018 show a stable or increasing trend.
- P4. Percentage of harvested AEWA populations with known trends that show a stable or increasing trend.
- P5. At least 70% of AEWA populations highly dependent on site networks with known trends show a stable or increasing trend.
- P6. At least 70% of dispersed AEWA populations with known trends show a stable or increasing trend.

P1. At least 75% of AEWA populations with known trends show a stable or increasing trend



As Figure 10 shows 60% of the 480 AEWA populations with known short-term trend show a stable or increasing trend. The baseline calculated based on CSR7 was 65% (N = 432 populations). The target is not met, and the indicator shows a negative change.

P2. At least 55% of 'priority' populations (as established in 2018) show a stable or increasing trend

According to the AEWA Strategic Plan for 2019–2027, 'priority' populations are those listed in Table 1 of the AEWA Action Plan and classified as Globally Threatened species (i.e. Critically Endangered, Endangered and Vulnerable) or Near Threatened species on the IUCN Red List of Threatened Species as reported in the most recent summary by BirdLife International, as well as those listed in Table 1, Column A, Categories 2 and 3 that are marked with an asterisk. A baseline was established in 2018. In total, the pool consisted of 98 populations including two additional populations, the Mediterranean/N & W coasts of Africa population of Audouin's Gull (*Larus audouinii*) and the Europe & Western Asia (bre) of Great White Pelican (*Pelecanus onocrotalus*) which were also included because they are listed on Appendix 1 of the CMS. From these 98 populations, 18 populations were excluded because of unknown or uncertain trends and the baseline of 45% of the populations increasing or stable was established based on 80 populations. Based on the data for CSR8, 86 populations fulfil the selection criteria (i.e. has other than uncertain or unknown short-term trend) and 45% of the populations are stable or increasing (Figure 22). Hence, no improvement, but also no negative change.



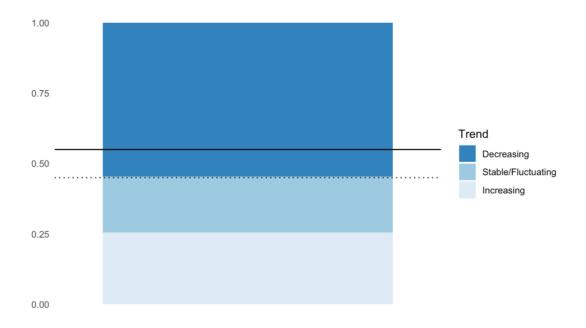


Figure 22. Proportion of priority populations increasing, stable/fluctuating and decreasing. The dotted line represents the baseline and the solid one the target.

P3. At least 60% of populations with unfavourable conservation status in 2018 show a stable or increasing trend.

According to the AEWA Strategic Plan for 2019–2027, populations with unfavourable conservation status include those listed in Column A, Categories 1(c), 2 & 3 and Column B, Category 2, in Table 1 of the AEWA Action Plan. The baseline was 51% based on 155 populations with known trend (out of 204 population that meets the criteria above). Based on the data for CSR8, 169 populations fulfil the selection criteria (i.e. has other than uncertain or unknown short-term trend) and 53% of the populations are stable or increasing (Figure 23). This represents a slight improvement, but the target is not reached yet.

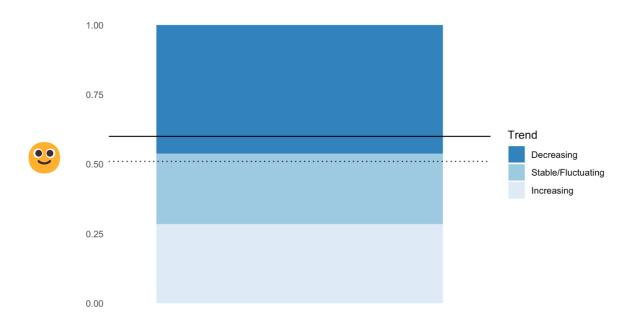


Figure 23. Proportion of priority populations increasing, stable/fluctuating and decreasing. The dotted line represents the baseline and the solid one the target.

P4. Percentage of harvested AEWA populations with known trends that show a stable or increasing trend



According to the AEWA Strategic Plan for 2019–2027, a harvested population is a population that is legally harvested in at least one country within its range. The target threshold for this indicator is to be defined on the basis of the most up-to-date information available after the baseline has been identified. Current baseline: to be identified once the list of harvested populations has been determined based on information to be collated from Parties in 2022. The 2018 baseline will be then also calculated retrospectively.

P5. At least 70% of AEWA populations highly dependent on-site networks with known trends show a stable or increasing trend

According to the AEWA Strategic Plan for 2019–2027, populations highly dependent onsite networks are those for which 25% or more of the population occurs at relatively few key sites during at least one season of its annual cycle. The 2018 baseline was 63% based on 355 populations with known trend (out 429 populations that meet the criteria above). Based on the data for CSR8, 380 populations fulfil the selection criteria (i.e. has other than uncertain or unknown short-term trend) and 59% of the populations are stable or increasing (Figure 24). Hence, the indicator suggests some deterioration instead of progress towards the target.

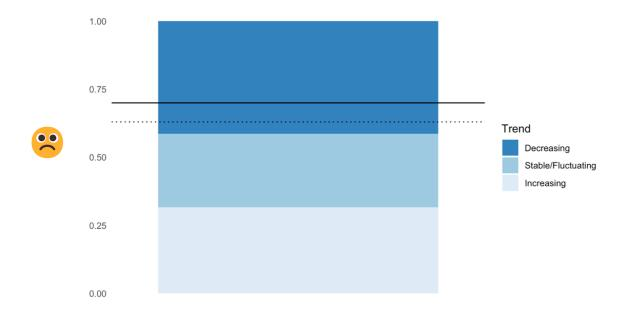


Figure 24. Proportion of priority populations increasing, stable/fluctuating and decreasing. The dotted line represents the baseline and the solid one the target.

According to the AEWA Strategic Plan for 2019–2027, a dispersed population is one where at least 75% of the population is 'dispersed' during at least one season of its annual cycle, with relatively small numbers occurring at multiple sites. The 2018 baseline was 63% based on 320 populations with known trend (out of 416 populations that meet the criteria above). Based on the data for CSR8, 365 populations fulfil the selection criteria (i.e. has other than uncertain or unknown short-term trend) and 58% of the populations are stable or increasing (Figure 25). Hence, the indicator suggests some deterioration instead of progress towards the target.

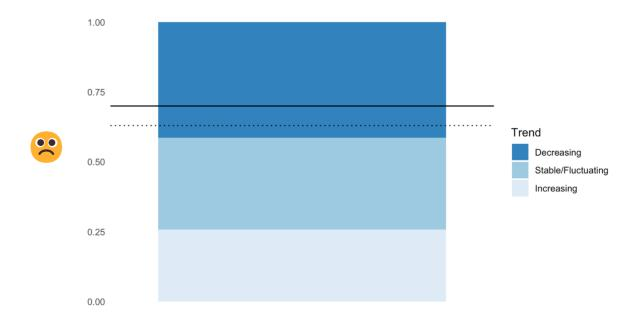


Figure 25. Proportion of priority populations increasing, stable/fluctuating and decreasing. The dotted line represents the baseline and the solid one the target.

Annex 1. Size and trend estimates for AEWA populations

The updated population size and trend estimates are provided as a separate attachment to this document (as PDF and Excel files) but can be also accessed on the WPE Portal under CSR8.

Detailed justification to the population size and trend estimates is provided for each population and available on the Waterbird Population Estimates (WPE) Portal⁴². Information for the draft CSR8 can be looked up by selecting the publication "CSR8" and the conservation framework "AEWA" before hitting the search button or using this link:

http://wpe.wetlands.org/search?form%5Bspecies%5D=&form%5Bpopulation%5D=&form%5Bpubli cation%5D=11&form%5Bprotection%5D%5B1%5D=1

On the WPE portal, the trend assessment refers to the short-term (10-year) trend. However, further information is provided in the notes concerning the long-term (3 generations and beyond) trends, which is the criterion for listing populations under categories A3(c) and B2(c).

Several background documents are accessible on the website of Wetlands International⁴³ and the results of the IWC trend analysis (Nagy & Langendoen, 2020) is available on the IWC Online Portal⁴⁴.

⁴² http://wpe.wetlands.org/

⁴³ https://www.wetlands.org/publications/1304/

⁴⁴ http://iwc.wetlands.org/index.php/aewatrends8

Annex 2: AEWA populations with only "Best guess" population estimates by flyway groups

| English name | Scientific name | Population name |
|--------------------------------|----------------------------|---|
| Afrotropic - Eastern and | Southern African flyway | |
| White-faced Whistling- duck | Dendrocygna viduata | Eastern & Southern Africa |
| Fulvous Whistling-duck | Dendrocygna bicolor | Eastern & Southern Africa |
| White-backed Duck | Thalassornis leuconotus | leuconotus, Eastern & Southern Africa |
| Egyptian Goose | Alopochen aegyptiaca | Eastern & Southern Africa |
| Spur-winged Goose | Plectropterus gambensis | gambensis, Eastern Africa (Sudan to Zambia) |
| Spur-winged Goose | Plectropterus gambensis | niger, Southern Africa |
| African Comb Duck | Sarkidiornis melanotos | Southern & Eastern Africa |
| African Pygmy-goose | Nettapus auritus | Southern & Eastern Africa |
| Southern Pochard | Netta erythrophthalma | brunnea, Southern & Eastern Africa |
| Spotted Teal | Spatula hottentota | Eastern Africa (south to N Zambia) |
| Spotted Teal | Spatula hottentota | Southern Africa (north to S Zambia) |
| Yellow-billed Duck | Anas undulata | undulata, Southern Africa |
| Cape Teal | Anas capensis | Southern Africa (N to Angola & Zambia) |
| Red-billed Teal | Anas erythrorhyncha | Madagascar |
| Red-billed Teal | Anas erythrorhyncha | Southern Africa |
| Great Crested Grebe | Podiceps cristatus | infuscatus, Southern Africa |
| Great Crested Grebe | Podiceps cristatus | infuscatus, Eastern Africa (Ethiopia to N Zambia) |
| Red-knobbed Coot | Fulica cristata | Sub-Saharan Africa |
| Eurasian Bittern | Botaurus stellaris | capensis, Southern Africa |
| Rufous-bellied Heron | Ardeola rufiventris | Central, Eastern & Southern Africa |
| Cattle Egret | Bubulcus ibis | ibis, Southern Africa |
| Shoebill | Balaeniceps rex | Central Tropical Africa |
| Great White Pelican | Pelecanus onocrotalus | Eastern Africa |
| Great Cormorant | Phalacrocorax carbo | lucidus, Central & Eastern Africa |
| Senegal Thick-knee | Burhinus senegalensis | North-east & Eastern Africa |
| Egyptian Plover | Pluvianus aegyptius | Eastern Africa |
| Pied Avocet | Recurvirostra avosetta | Eastern Africa |
| Kittlitz's Plover | Charadrius pecuarius | Southern & Eastern Africa |
| African Three-banded Plover | Charadrius tricollaris | Southern & Eastern Africa |
| Senegal Lapwing | Vanellus lugubris | Central & Eastern Africa |
| Black-winged Lapwing | Vanellus melanopterus | minor, Southern Africa |
| Crowned Lapwing | Vanellus coronatus | coronatus, Eastern & Southern Africa |
| Crowned Lapwing | Vanellus coronatus | coronatus, Central Africa |
| Crowned Lapwing | Vanellus coronatus | coronatus, South-west Africa |
| Wattled Lapwing | Vanellus senegallus | lateralis, Eastern & South-east Africa |

| English name | Scientific name | Population name |
|-------------------------------|-----------------------------|---|
| Rock Pratincole | Glareola nuchalis | nuchalis, Eastern & Central Africa |
| African Skimmer | Rynchops flavirostris | Eastern & Southern Africa |
| Grey-headed Gull | Larus cirrocephalus | Central, Eastern and Southern Africa |
| Whiskered Tern | Chlidonias hybrida | delalandii, Southern Africa (Malawi & Zambia to South Africa) |
| Afrotropic - Sub-Saharai | n African flyway | |
| African Crake | Crex egregia | Sub-Saharan Africa |
| Black Crake | Zapornia flavirostra | Sub-Saharan Africa |
| Striped Crake | Amaurornis marginalis | Sub-Saharan Africa |
| Allen's Gallinule | Porphyrio alleni | Sub-Saharan Africa |
| Lesser Moorhen | Paragallinula angulata | Sub-Saharan Africa |
| African Woollyneck | Ciconia microscelis | Sub-Saharan Africa |
| African Spoonbill | Platalea alba | Sub-Saharan Africa |
| African Sacred Ibis | Threskiornis aethiopicus | Sub-Saharan Africa |
| Glossy Ibis | Plegadis falcinellus | Sub-Saharan Africa (bre) |
| Common Little Bittern | Ixobrychus minutus | payesii, Sub-Saharan Africa |
| Dwarf Bittern | Ixobrychus sturmii | Sub-Saharan Africa |
| Black-crowned Night- heron | Nycticorax nycticorax | nycticorax, Sub-Saharan Africa & Madagascar |
| Cattle Egret | Bubulcus ibis | ibis, Tropical Africa |
| Grey Heron | Ardea cinerea | cinerea, Sub-Saharan Africa |
| Black-headed Heron | Ardea melanocephala | Sub-Saharan Africa |
| Purple Heron | Ardea purpurea | purpurea, Tropical Africa |
| Great White Egret | Ardea alba | melanorhynchos, Sub-Saharan Africa & Madagascar |
| Yellow-billed Egret | Ardea brachyrhyncha | Sub-Saharan Africa |
| Black Heron | Egretta ardesiaca | Sub-Saharan Africa |
| Pink-backed Pelican | Pelecanus rufescens | Tropical Africa & SW Arabia |
| Black-winged Stilt | Himantopus himantopus | himantopus, Sub-Saharan Africa (excluding south) |
| White-fronted Plover | Charadrius marginatus | mechowi, Inland East & Central Africa |
| Afrotropic - Western and | Central African flyway | |
| Fulvous Whistling-duck | Dendrocygna bicolor | West Africa (Senegal to Chad) |
| White-backed Duck | Thalassornis leuconotus | leuconotus, West Africa |
| Egyptian Goose | Alopochen aegyptiaca | West Africa |
| African Pygmy-goose | Nettapus auritus | West Africa |
| Spotted Teal | Spatula hottentota | Lake Chad Basin |
| Cape Teal | Anas capensis | Lake Chad basin |
| Streaky-breasted Flufftail | Sarothrura boehmi | Central Africa |
| Western Reef-egret | Egretta gularis | gularis, West Africa |
| Senegal Thick-knee | Burhinus senegalensis | West Africa |
| Egyptian Plover | Pluvianus aegyptius | Lower Congo Basin |
| Kittlitz's Plover | Charadrius pecuarius | West Africa |

| English name | Scientific name | Population name |
|--------------------------|-----------------------------|---|
| Forbes's Plover | Charadrius forbesi | Western & Central Africa |
| White-fronted Plover | Charadrius marginatus | hesperius, West Africa |
| White-headed Lapwing | Vanellus albiceps | West & Central Africa |
| Senegal Lapwing | Vanellus lugubris | Southern West Africa |
| Wattled Lapwing | Vanellus senegallus | senegallus, West Africa |
| Brown-chested Lapwing | Vanellus superciliosus | West & Central Africa |
| Rock Pratincole | Glareola nuchalis | liberiae, West Africa |
| Grey Pratincole | Glareola cinerea | SE West Africa & Central Africa |
| African Skimmer | Rynchops flavirostris | Coastal West Africa & Central Africa |
| Central Asian Flyway | | |
| Western Reef-egret | Egretta gularis | schistacea, South-west Asia & South Asia |
| Pintail Snipe | Gallinago stenura | Northern Siberia/South Asia & Eastern Africa |
| Lesser Black-backed | Larus fuscus | barabensis, South-west Siberia/South-west Asia |
| Gull | | |
| East Atlantic Flyway | | N 1 5 4 1) |
| Common Redshank | Tringa totanus | totanus, Northern Europe (breeding) |
| Sabine's Gull | Xema sabini | sabini, Canada & Greenland/SE Atlantic |
| Black Tern | Chlidonias niger | niger, Europe & Western Asia/Atlantic coast of Africa |
| Arctic Tern | Sterna paradisaea | Western Eurasia (bre) |
| Long-tailed Jaeger | Stercorarius longicaudus | longicaudus, N Europe & W Siberia/S Atlantic |
| Nearctic | | |
| Glaucous Gull | Larus hyperboreus | leuceretes, Canada, Greenland & Iceland (bre) |
| Little Auk | Alle alle | alle, West Atlantic (bre) |
| Sahelian Flyway | | |
| Baillon's Crake | Zapornia pusilla | intermedia, Europe (bre) |
| Demoiselle Crane | Anthropoides virgo | Black Sea (Ukraine)/North-east Africa |
| Black-winged Stilt | Himantopus himantopus | himantopus, Central Europe & E Mediterranean/N-Central Africa |
| Black-tailed Godwit | Limosa limosa | limosa, Eastern Europe/Central & Eastern Africa |
| Ruff | Calidris pugnax | Northern Europe & Western Siberia/West Africa |
| Great Snipe | Gallinago media | Scandinavia/probably West Africa |
| Caspian Tern | Hydroprogne caspia | Black Sea (bre) |
| West Asia – East African | Flyway | |
| Ferruginous Duck | Aythya nyroca | Western Asia/SW Asia & NE Africa |
| Garganey | Spatula querquedula | Western Siberia/SW Asia, NE & Eastern Africa |
| Northern Shoveler | Spatula clypeata | W Siberia/SW Asia, NE & Eastern Africa |
| Mallard | Anas platyrhynchos | platyrhynchos, Western Siberia/South-west Asia |
| Northern Pintail | Anas acuta | Western Siberia/SW Asia & Eastern Africa |
| Common Teal | Anas crecca | crecca, Western Siberia/SW Asia & NE Africa |
| Corncrake | Crex crex | Europe & Western Asia/Sub-Saharan Africa |
| Eurasian Spoonbill | Platalea leucorodia | archeri, Red Sea & Somalia |
| Eurasian Bittern | Botaurus stellaris | stellaris, South-west Asia (win) |
| | | |

| English name | Scientific name | Population name |
|-----------------------------|--------------------------------|--|
| Common Little Bittern | Ixobrychus minutus | minutus, West & South-west Asia/Sub-Saharan Africa |
| Squacco Heron | Ardeola ralloides | ralloides, West & South-west Asia/Sub-Saharan Africa |
| Cattle Egret | Bubulcus ibis | ibis, East Mediterranean & South-west Asia |
| Grey Heron | Ardea cinerea | cinerea, West & South-west Asia (bre) |
| Purple Heron | Ardea purpurea | purpurea, SW Asia (bre) |
| Little Egret | Egretta garzetta | garzetta, Western Asia/SW Asia, NE & Eastern Africa |
| Black-winged Stilt | Himantopus himantopus | himantopus, W, C & SW Asia/SW Asia & NE Africa |
| Grey Plover | Pluvialis squatarola | squatarola, C & E Siberia/SW Asia, Eastern & Southern Africa |
| Pacific Golden Plover | Pluvialis fulva | North-central Siberia/South & SW Asia, NE Africa |
| Kentish Plover | Charadrius alexandrinus | alexandrinus, SW & Central Asia/SW Asia & NE Africa |
| Greater Sandplover | Charadrius leschenaultii | leschenaultii, Central Asia/Eastern & Southern Africa |
| Caspian Plover | Charadrius asiaticus | SE Europe & West Asia/E & Central Southern Africa |
| White-tailed Lapwing | Vanellus leucurus | C & SW Asia/NE Africa, SW & S Asia |
| Eurasian Curlew | Numenius arquata | suschkini, South-east Europe & South-west Asia (bre) |
| Ruddy Turnstone | Arenaria interpres | interpres, West & Central Siberia/SW Asia, E & S Africa |
| Ruff | Calidris pugnax | Northern Siberia/SW Asia, E & S Africa |
| Little Stint | Calidris minuta | Western Siberia/SW Asia, E & S Africa |
| Common Greenshank | Tringa nebularia | Western Siberia/SW Asia, E & S Africa |
| Collared Pratincole | Glareola pratincola | pratincola, SW Asia/SW Asia & NE Africa |
| Black-headed Gull | Larus ridibundus | West Asia/SW Asia & NE Africa |
| Lesser Black-backed Gull | Larus fuscus | heuglini, NE Europe & W Siberia/SW Asia & NE Africa |
| Caspian Tern | Hydroprogne caspia | Caspian (bre) |
| White-winged Tern | Chlidonias leucopterus | Eastern Europe & Western Asia/Africa |
| Common Tern | Sterna hirundo | hirundo, Western Asia (bre) |
| Western Palearctic - Atla | ıntic | |
| Long-tailed Duck | Clangula hyemalis | Iceland & Greenland (bre) |
| Common Goldeneye | Bucephala clangula | clangula, North-west & Central Europe (win) |
| Red-throated Loon | Gavia stellata | North-west Europe (win) |
| Iceland Gull | Larus glaucoides | glaucoides, Greenland/Iceland & North-west Europe |
| Black Guillemot | Cepphus grylle | faeroeensis, Faeroes |
| Black Guillemot | Cepphus grylle | islandicus, Iceland |
| Little Auk | Alle alle | alle, East Atlantic (bre) |
| Western Palearctic - Bla | ck Sea and Mediterranean | |
| Common Goldeneye | Bucephala clangula | clangula, North-east Europe/Adriatic |
| Marbled Teal | Marmaronetta angustirostris | East Mediterranean |
| Western Water Rail | Rallus aquaticus | aquaticus, Europe & North Africa |
| Red-throated Loon | Gavia stellata | Caspian, Black Sea & East Mediterranean (win) |
| Greater Sandplover | Charadrius leschenaultii | columbinus, Turkey & SW Asia/E. Mediterranean & Red Sea |

| English name | Scientific name | Population name |
|-----------------------------|-----------------------------|--|
| Spur-winged Lapwing | Vanellus spinosus | Black Sea & Mediterranean (bre) |
| Slender-billed Curlew | Numenius tenuirostris | Central Siberia/Mediterranean & SW Asia |
| Eurasian Woodcock | Scolopax rusticola | Europe/South & West Europe & North Africa |
| Jack Snipe | Lymnocryptes minimus | Northern Europe/S & W Europe & West Africa |
| Little Gull | Hydrocoloeus minutus | W Asia/E Mediterranean, Black Sea & Caspian |
| Slender-billed Gull | Larus genei | Black Sea & Mediterranean (bre) |
| Western Palearctic - C an | nd SW Asia | |
| Mute Swan | Cygnus olor | West & Central Asia/Caspian |
| Bean Goose | Anser fabalis | johanseni, West & Central Siberia/Turkmenistan to W China |
| Greater White-fronted Goose | Anser albifrons | albifrons, Northern Siberia/Caspian & Iraq |
| Common Goldeneye | Bucephala clangula | clangula, Western Siberia/Caspian |
| Smew | Mergellus albellus | Western Siberia/South-west Asia |
| Goosander | Mergus merganser | merganser, Western Siberia/Caspian |
| Red-breasted Merganser | Mergus serrator | Western Siberia/South-west & Central Asia |
| Red-crested Pochard | Netta rufina | Western & Central Asia/South-west Asia |
| Greater Scaup | Aythya marila | marila, Western Siberia/Black Sea & Caspian |
| Red-necked Grebe | Podiceps grisegena | grisegena, Caspian (win) |
| Horned Grebe | Podiceps auritus | auritus, Caspian & South Asia (win) |
| Common Moorhen | Gallinula chloropus | chloropus, West & South-west Asia |
| Arctic Loon | Gavia arctica | arctica, Central Siberia/Caspian |
| African Sacred Ibis | Threskiornis aethiopicus | Iraq & Iran |
| Great White Egret | Ardea alba | alba, Western Asia/South-west Asia |
| Great Cormorant | Phalacrocorax carbo | sinensis, West & South-west Asia |
| Eurasian Woodcock | Scolopax rusticola | Western Siberia/South-west Asia (Caspian) |
| Jack Snipe | Lymnocryptes minimus | Western Siberia/SW Asia & NE Africa |
| Red-necked Phalarope | Phalaropus lobatus | Western Eurasia/Arabian Sea |
| Slender-billed Gull | Larus genei | West, South-west & South Asia (bre) |
| Little Tern | Sternula albifrons | albifrons, Caspian (bre) |
| Common Gull-billed Tern | Gelochelidon nilotica | nilotica, West & Central Asia/South-west Asia |

Annex 3. AEWA populations with "No idea" and "Poor" trend quality by flyway groups

Population names in bold indicate populations with "No idea" trend quality. All others have "Poor" trend quality.

| English name | Scientific name | Population name |
|------------------------------------|----------------------------|---|
| Afrotropic - Eastern an | d Southern African Flyv | vay |
| Fulvous Whistling- duck | Dendrocygna bicolor | Eastern & Southern Africa |
| Spur-winged Goose | Plectropterus gambensis | gambensis, Eastern Africa (Sudan to Zambia) |
| Red-billed Teal | Anas erythrorhyncha | Madagascar |
| Red-tailed Tropicbird | Phaethon rubricauda | rubricauda, Indian Ocean |
| White-tailed | Phaethon lepturus | lepturus, W Indian Ocean |
| Tropicbird Buff-spotted Flufftail | Sarothrura elegans | elegans, NE, Eastern & Southern Africa |
| White-winged Flufftail | Sarothrura ayresi | Southern Africa |
| Black Crowned Crane | Balearica pavonina | ceciliae, Eastern Africa (Sudan to Uganda) |
| Slaty Egret | Egretta vinaceigula | Central Southern Africa |
| Western Reef-egret | Egretta gularis | dimorpha, Coastal Eastern Africa |
| Shoebill | Balaeniceps rex | Central Tropical Africa |
| Great Frigatebird | Fregata minor | aldabrensis, W Indian Ocean |
| Senegal Thick-knee | Burhinus senegalensis | North-east & Eastern Africa |
| Egyptian Plover | Pluvianus aegyptius | Eastern Africa |
| Senegal Lapwing | Vanellus lugubris | Central & Eastern Africa |
| Crowned Lapwing | Vanellus coronatus | coronatus, Central Africa |
| Madagascar Pratincole | Glareola ocularis | Madagascar/East Africa |
| Rock Pratincole | Glareola nuchalis | nuchalis, Eastern & Central Africa |
| African Skimmer | Rynchops flavirostris | Eastern & Southern Africa |
| Roseate Tern | Sterna dougallii | dougallii, East Africa |
| Roseate Tern | Sterna dougallii | dougallii, Southern Africa and Madagascar |
| Roseate Tern | Sterna dougallii | gracilis, Seychelles & Mascarenes |
| Antarctic Tern | Sterna vittata | vittata, P.Edward, Marion, Crozet & Kerguelen/South Africa |
| Antarctic Tern | Sterna vittata | tristanensis, Tristan da Cunha & Gough/South Africa |
| Greater Crested Tern | Thalasseus bergii | bergii, Madagascar & Mozambique/Southern Africa |
| Greater Crested Tern | Thalasseus bergii | thalassinus, Eastern Africa & Seychelles |
| Afrotropic - Sub-Sahar | an African Flyway | |
| African Rail | Rallus caerulescens | Southern & Eastern Africa |
| African Crake | Crex egregia | Sub-Saharan Africa |
| Black Crake | Zapornia flavirostra | Sub-Saharan Africa |
| Striped Crake | Amaurornis marginalis | Sub-Saharan Africa |
| Allen's Gallinule | Porphyrio alleni | Sub-Saharan Africa |
| Abdim's Stork | Ciconia abdimii | Sub-Saharan Africa & SW Arabia |

| English name | Scientific name | Population name |
|-------------------------------|----------------------------|--|
| Common Little | Ixobrychus minutus | payesii, Sub-Saharan Africa |
| Bittern Dwarf Bittern | Ixobrychus sturmii | Sub-Saharan Africa |
| Black-crowned Night- | Nycticorax nycticorax | nycticorax, Sub-Saharan Africa & Madagascar |
| heron | Nycucorax nycucorax | nycticorax, Sub-Sanaran Africa & Madagascar |
| Squacco Heron | Ardeola ralloides | paludivaga, Sub-Saharan Africa & Madagascar |
| Grey Heron | Ardea cinerea | cinerea, Sub-Saharan Africa |
| Purple Heron | Ardea purpurea | purpurea, Tropical Africa |
| White-fronted Plover | Charadrius marginatus | mechowi, Inland East & Central Africa |
| Afrotropic - Western an | d Central African Flywa | ty |
| Fulvous Whistling- duck | Dendrocygna bicolor | West Africa (Senegal to Chad) |
| White-backed Duck | Thalassornis leuconotus | leuconotus, West Africa |
| Spur-winged Goose | Plectropterus gambensis | gambensis, West Africa |
| African Comb Duck | Sarkidiornis melanotos | West Africa |
| Spotted Teal | Spatula hottentota | Lake Chad Basin |
| Cape Teal | Anas capensis | Lake Chad basin |
| Red-billed Tropicbird | Phaethon aethereus | aetherus, South Atlantic |
| Buff-spotted Flufftail | Sarothrura elegans | reichenovi, S West Africa to Central Africa |
| Streaky-breasted Flufftail | Sarothrura boehmi | Central Africa |
| Black Crowned Crane | Balearica pavonina | pavonina, West Africa (Senegal to Chad) |
| Senegal Thick-knee | Burhinus senegalensis | West Africa |
| Egyptian Plover | Pluvianus aegyptius | Lower Congo Basin |
| Egyptian Plover | Pluvianus aegyptius | West Africa |
| Forbes's Plover | Charadrius forbesi | Western & Central Africa |
| White-fronted Plover | Charadrius marginatus | hesperius, West Africa |
| Senegal Lapwing | Vanellus lugubris | Southern West Africa |
| Brown-chested Lapwing | Vanellus superciliosus | West & Central Africa |
| Rock Pratincole | Glareola nuchalis | liberiae, West Africa |
| African Skimmer | Rynchops flavirostris | Coastal West Africa & Central Africa |
| Bridled Tern | Onychoprion anaethetus | melanopterus, W Africa |
| Little Tern | Sternula albifrons | guineae, West Africa (bre) |
| Central Asian Flyway | | |
| Western Water Rail | Rallus aquaticus | korejewi, Western Siberia/South-west Asia |
| Common Crane | Grus grus | grus, Western Siberia/South Asia |
| Eurasian Spoonbill | Platalea leucorodia | leucorodia, Western Asia/South-west & South Asia |
| Whimbrel | Numenius phaeopus | rogachevae, C Siberia (bre) |
| Pintail Snipe | Gallinago stenura | Northern Siberia/South Asia & Eastern Africa |

| English name | Scientific name | Population name |
|-------------------------------|-----------------------------|---|
| Lesser Black-backed Gull | Larus fuscus | barabensis, South-west Siberia/South-west Asia |
| Lesser Crested Tern | Thalasseus bengalensis | bengalensis, Gulf/Southern Asia |
| East Atlantic Flyway | | |
| Common Little Bittern | Ixobrychus minutus | minutus, W Europe, NW Africa/Subsaharan Africa |
| Squacco Heron | Ardeola ralloides | ralloides, SW Europe, NW Africa (bre) |
| Whimbrel | Numenius phaeopus | islandicus, Iceland, Faroes & Scotland/West Africa |
| Dunlin | Calidris alpina | arctica, NE Greenland/West Africa |
| Red Phalarope | Phalaropus fulicarius | Canada & Greenland/Atlantic coast of Africa |
| Sabine's Gull | Xema sabini | sabini, Canada & Greenland/SE Atlantic |
| Lesser Black-backed Gull | Larus fuscus | graellsii, Western Europe/Mediterranean & West Africa |
| Black Tern | Chlidonias niger | niger, Europe & Western Asia/Atlantic coast of Africa |
| Arctic Tern | Sterna paradisaea | Western Eurasia (bre) |
| Long-tailed Jaeger | Stercorarius longicaudus | longicaudus, N Europe & W Siberia/S Atlantic |
| Nearctic | | |
| Glaucous Gull | Larus hyperboreus | leuceretes, Canada, Greenland & Iceland (bre) |
| Black Guillemot | Cepphus grylle | mandtii, E Canadian Arctic & W Greenland (bre) |
| Black Guillemot | Cepphus grylle | arcticus, NE America and S Greenland (bre) |
| Little Auk | Alle alle | alle, West Atlantic (bre) |
| Sahelian Flyway | | |
| Ferruginous Duck | Aythya nyroca | Eastern Europe/E Mediterranean & Sahelian Africa |
| Garganey | Spatula querquedula | Western Siberia & Europe/West Africa |
| Spotted Crake | Porzana porzana | Europe/Africa |
| Little Crake | Zapornia parva | Western Eurasia/Africa |
| Baillon's Crake | Zapornia pusilla | intermedia, Europe (bre) |
| Demoiselle Crane | Anthropoides virgo | Black Sea (Ukraine)/North-east Africa |
| Common Little Bittern | Ixobrychus minutus | minutus, C & E Europe, Black Sea & E |
| Black-crowned Night- heron | Nycticorax nycticorax | Mediterranean/Sub-saharan Africa nycticorax, C & E Europe/Black Sea & E Mediterranean (bre) |
| Squacco Heron | Ardeola ralloides | ralloides, C & E Europe, Black Sea & E Mediterranean (bre) |
| Grey Heron | Ardea cinerea | cinerea, Central & Eastern Europe |
| Little Egret | Egretta garzetta | garzetta, Central & E Europe, Black Sea, E Mediterranean |
| Caspian Tern | Hydroprogne caspia | Black Sea (bre) |
| West Asia – East Africa | n Flyway | |
| Ferruginous Duck | Aythya nyroca | Western Asia/SW Asia & NE Africa |
| Red-billed Tropicbird | Phaethon aethereus | indicus, Persian Gulf, Gulf of Aden, Red Sea |
| Eurasian Spoonbill | Platalea leucorodia | archeri, Red Sea & Somalia |
| Glossy Ibis | Plegadis falcinellus | South-west Asia/Eastern Africa |
| Eurasian Bittern | Botaurus stellaris | stellaris, South-west Asia (win) |
| Common Little Bittern | Ixobrychus minutus | minutus, West & South-west Asia/Sub-Saharan Africa |

| English name | Scientific name | Population name |
|-------------------------------|-----------------------------|---|
| Black-crowned Night- heron | Nycticorax nycticorax | nycticorax, Western Asia/SW Asia & NE Africa |
| Squacco Heron | Ardeola ralloides | ralloides, West & South-west Asia/Sub-Saharan Africa |
| Cattle Egret | Bubulcus ibis | ibis, East Mediterranean & South-west Asia |
| Western Reef-egret | Egretta gularis | schistacea, North-east Africa & Red Sea |
| Masked Booby | Sula dactylatra | melanops, W Indian Ocean |
| Little Ringed Plover | Charadrius dubius | curonicus, West & South-west Asia/Eastern Africa |
| Greater Sandplover | Charadrius leschenaultii | leschenaultii, Central Asia/Eastern & Southern Africa |
| Caspian Plover | Charadrius asiaticus | SE Europe & West Asia/E & Central Southern Africa |
| Whimbrel | Numenius phaeopus | alboaxilliaris, N of Caspian/Eastern Africa |
| Eurasian Curlew | Numenius arquata | suschkini, South-east Europe & South-west Asia (bre) |
| Terek Sandpiper | Xenus cinereus | NE Europe & W Siberia/SW Asia, E & S Africa |
| Collared Pratincole | Glareola pratincola | pratincola, SW Asia/SW Asia & NE Africa |
| Black-winged Pratincole | Glareola nordmanni | SE Europe & Western Asia/Southern Africa |
| Brown Noddy | Anous stolidus | plumbeigularis, Red Sea & Gulf of Aden |
| Lesser Noddy | Anous tenuirostris | tenuirostris, Indian OceanIslands to E Africa |
| White-eyed Gull | Larus leucophthalmus | Red Sea & nearby coasts |
| Lesser Black-backed Gull | Larus fuscus | heuglini, NE Europe & W Siberia/SW Asia & NE Africa |
| Sooty Tern | Onychoprion fuscatus | nubilosus, Red Sea, Gulf of Aden, E to Pacific |
| Bridled Tern | Onychoprion anaethetus | antarcticus, Red Sea, E Africa, Persian Gulf, Arabian Sea to W India |
| Bridled Tern | Onychoprion anaethetus | antarcticus, W Indian Ocean |
| Little Tern | Sternula albifrons | albifrons, Black Sea & East Mediterranean (bre) |
| Saunders's Tern | Sternula saundersi | W South Asia, Red Sea, Gulf & Eastern Africa |
| Common Tern | Sterna hirundo | hirundo, Western Asia (bre) |
| White-cheeked Tern | Sterna repressa | W South Asia, Red Sea, Gulf & Eastern Africa |
| Lesser Crested Tern | Thalasseus bengalensis | bengalensis, Red Sea/Eastern Africa |
| Greater Crested Tern | Thalasseus bergii | velox, Red Sea & North-east Africa |
| Western Palearctic - Att | lantic Flyway | |
| King Eider | Somateria spectabilis | East Greenland, NE Europe & Western Siberia |
| Arctic Loon | Gavia arctica | arctica, Northern Europe & Western Siberia/Europe |
| Yellow-billed Loon | Gavia adamsii | Northern Europe (win) |
| European Herring Gull | Larus argentatus | argenteus, Iceland & Western Europe |
| Iceland Gull | Larus glaucoides | glaucoides, Greenland/Iceland & North-west Europe |
| Glaucous Gull | Larus hyperboreus | hyperboreus, Svalbard & N Russia (bre) |
| Black Guillemot | Cepphus grylle | faeroeensis, Faeroes |
| Black Guillemot | Cepphus grylle | arcticus, British Isles and N Europe |
| Black Guillemot | Cepphus grylle | mandtii, E Greenland to E Laptev Sea (bre) |
| Little Auk | Alle alle | polaris, Franz Josef Land & Severnaya Zemlya (bre) |

| English name | Scientific name | Population name |
|----------------------------------|-------------------------------|--|
| Little Auk | Alle alle | alle, East Atlantic (bre) |
| Western Palearctic - Blo | ack Sea and Mediterrane | ean |
| Velvet Scoter | Melanitta fusca | Black Sea & Caspian |
| Western Water Rail | Rallus aquaticus | aquaticus, Europe & North Africa |
| Red-throated Loon | Gavia stellata | Caspian, Black Sea & East Mediterranean (win) |
| European Shag | Gulosus aristotelis | desmarestii, Adriatic |
| Greater Sandplover | Charadrius leschenaultii | columbinus, Turkey & SW Asia/E. Mediterranean & Red Sea |
| Spur-winged Lapwing | Vanellus spinosus | Black Sea & Mediterranean (bre) |
| Slender-billed Curlew | Numenius tenuirostris | Central Siberia/Mediterranean & SW Asia |
| Jack Snipe | Lymnocryptes minimus | Northern Europe/S & W Europe & West Africa |
| Western Palearctic – Ce | entral and Southwest Asi | an Flyway |
| Whooper Swan | Cygnus cygnus | West & Central Siberia/Caspian |
| Bean Goose | Anser fabalis | johanseni, West & Central Siberia/Turkmenistan to W China |
| Greater White-fronted Goose | Anser albifrons | albifrons, Northern Siberia/Caspian & Iraq |
| Lesser White-fronted Goose | Anser erythropus | NE Europe & W Siberia/Black Sea & Caspian |
| Red-necked Grebe | Podiceps grisegena | grisegena, Caspian (win) |
| Arctic Loon | Gavia arctica | arctica, Central Siberia/Caspian |
| African Sacred Ibis | Threskiornis aethiopicus | Iraq & Iran |
| Great Cormorant | Phalacrocorax carbo | sinensis, West & South-west Asia |
| Socotra Cormorant | Phalacrocorax nigrogularis | Gulf of Aden, Socotra, Arabian Sea |
| Socotra Cormorant | Phalacrocorax nigrogularis | Arabian Coast |
| Eurasian Dotterel | Eudromias morinellus | Asia/Middle East |
| Eurasian Woodcock | Scolopax rusticola | Western Siberia/South-west Asia (Caspian) |
| Jack Snipe | Lymnocryptes | Western Siberia/SW Asia & NE Africa |
| | minimus | |
| Red-necked Phalarope | minimus Phalaropus lobatus | Western Eurasia/Arabian Sea |
| Red-necked Phalarope Little Tern | | Western Eurasia/Arabian Sea albifrons, Caspian (bre) |
| • | Phalaropus lobatus | |

Annex 4: AEWA populations in rapid short-term decline by flyway group

| English Name | Scientific name | Population name | Size class |
|---|--------------------------------|---|------------------------|
| Afrotropic - Eastern o | and Southern African F | lyway | |
| Maccoa Duck | Oxyura maccoa | Southern Africa | <=10,000 |
| Maccoa Duck | Oxyura maccoa | Eastern Africa | <=10,000 |
| Great Crested Grebe | Podiceps cristatus | infuscatus, Eastern Africa (Ethiopia to N | <=10,000 |
| | | Zambia) | |
| White-winged Flufftail | Sarothrura ayresi | Ethiopia | <=10,000 |
| Grey Crowned Crane | Balearica regulorum | regulorum, Southern Africa (N to Angola & S Zimbabwe) | <=10,000 |
| Madagascar Pond- heron | Ardeola idae | Madagascar & Aldabra/Central & Eastern Africa | <=10,000 |
| Damara Tern | Sternula balaenarum | Namibia & South Africa/Atlantic coast to Ghana | <=10,000 |
| Caspian Tern | Hydroprogne caspia | Southern Africa (bre) | <=10,000 |
| White-backed Duck | Thalassornis | leuconotus, Eastern & Southern Africa | 10,000 - |
| Winter Suched Buck | leuconotus | reaconotas, Eastern & Southern Three | 25,000 |
| Grey Crowned | Balearica regulorum | gibbericeps, Eastern Africa (Kenya to | 10,000 - |
| Crane | | Mozambique) | 25,000 |
| Great White Pelican | Pelecanus | Southern Africa | 10,000 - |
| | onocrotalus | | 25,000 |
| Pied Avocet | Recurvirostra | Southern Africa | 10,000 - |
| | avosetta | | 25,000 |
| Black-winged Stilt | Himantopus | himantopus, Southern Africa | 10,000 - |
| Chestnut-banded | himantopus Charadrius nallidus | pollidus Couthorn Africa | 25,000 10,000 - |
| Plover | Charadrius pallidus | pallidus, Southern Africa | 25,000 |
| Hartlaub's Gull | Larus hartlaubii | Coastal South-west Africa | 10,000 - |
| Tartiau03 Guii | Larus narnanon | Coustal Bouth West Affica | 25,000 |
| Greater Crested | Thalasseus bergii | bergii, Southern Africa (Angola - | 10,000 - |
| Tern | 2.16.16.15.56.15.56.76.1 | Mozambique) | 25,000 |
| South African | Tadorna cana | Southern Africa | 25,000 - |
| Shelduck | | | 100,000 |
| Spotted Teal | Spatula hottentota | Southern Africa (north to S Zambia) | 25,000 - |
| | • | | 100,000 |
| Cape Teal | Anas capensis | Southern Africa (N to Angola & Zambia) | 25,000 - |
| | | | 100,000 |
| Greater Flamingo | Phoenicopterus | Eastern Africa | 25,000 - |
| | roseus | | 100,000 |
| Kelp Gull | Larus dominicanus | vetula, Coastal Southern Africa | 25,000 - |
| | | | 100,000 |
| African Comb Duck | Sarkidiornis | Southern & Eastern Africa | 100,000 - |
| Dad billed Teel | melanotos | Southern Africa | 1,000,000 |
| Red-billed Teal | Anas erythrorhyncha | Southern Africa | 100,000 - 1,000,000 |
| Cape Gannet | Morus capensis | Southern Africa | 100,000 - |
| Cape Gainlet | morus capensis | Southern Arrica | 1,000,000 |
| Cape Cormorant | Phalacrocorax | Coastal Southern Africa | 100,000 - |
| cupe Cormorant | capensis | Coustai Douthern Annea | 1,000,000 |
| Kittlitz's Plover | Charadrius | Southern & Eastern Africa | 100,000 - |
| 111111111111111111111111111111111111111 | pecuarius | Soundin & Labour Filler | 1,000,000 |
| Lesser Flamingo | Phoeniconaias minor | Eastern Africa | >1,000,000 |
| | 2. roomeonana minor | 200,00111 1 111100 | |

| Afrotropic - Sub-Saho | aran African Flyway | | |
|------------------------|------------------------|---|------------|
| African Spoonbill | Platalea alba | Sub-Saharan Africa | 25,000 - |
| | | | 100,000 |
| Glossy Ibis | Plegadis falcinellus | Sub-Saharan Africa (bre) | 25,000 - |
| | | | 100,000 |
| Lesser Moorhen | Paragallinula | Sub-Saharan Africa | 100,000 - |
| | angulata | | 1,000,000 |
| Yellow-billed Stork | Mycteria ibis | Sub-Saharan Africa (excluding | 100,000 - |
| | | Madagascar) | 1,000,000 |
| African Openbill | Anastomus | lamelligerus, Sub-Saharan Africa | 100,000 - |
| | lamelligerus | | 1,000,000 |
| Abdim's Stork | Ciconia abdimii | Sub-Saharan Africa & SW Arabia | 100,000 - |
| | | | 1,000,000 |
| African Sacred Ibis | Threskiornis | Sub-Saharan Africa | 100,000 - |
| | aethiopicus | | 1,000,000 |
| Great White Egret | Ardea alba | melanorhynchos, Sub-Saharan Africa & | 100,000 - |
| | | Madagascar | 1,000,000 |
| Black-winged Stilt | Himantopus | himantopus, Sub-Saharan Africa (excluding | 100,000 - |
| | himantopus | south) | 1,000,000 |
| Cattle Egret | Bubulcus ibis | ibis, Tropical Africa | >1,000,000 |
| Afrotropic - Western | and Central African Fl | yway | |
| African Pygmy- | Nettapus auritus | West Africa | <=10,000 |
| goose Black Crowned | Balearica pavonina | pavonina, West Africa (Senegal to Chad) | <=10,000 |
| Crane | • | | |
| White-headed | Vanellus albiceps | West & Central Africa | 25,000 - |
| Lapwing | • | | 100,000 |
| Wattled Lapwing | Vanellus senegallus | senegallus, West Africa | 25,000 - |
| | | | 100,000 |
| White-faced | Dendrocygna | West Africa (Senegal to Chad) | 100,000 - |
| Whistling-duck | viduata | | 1,000,000 |
| Royal Tern | Thalasseus maximus | albidorsalis, West Africa (bre) | 100,000 - |
| | | | 1,000,000 |
| Central Asian Flyway | γ | | |
| Greater Flamingo | Phoenicopterus | South-west & South Asia | 100,000 - |
| | roseus | | 1,000,000 |
| East Atlantic Flyway | | | |
| Common Little | Ixobrychus minutus | minutus, W Europe, NW Africa/Subsaharan | 10,000 - |
| Bittern | | Africa | 25,000 |
| Collared Pratincole | Glareola pratincola | pratincola, Western Europe & NW | 10,000 - |
| | | Africa/West Africa | 25,000 |
| Black-tailed Godwit | Limosa limosa | limosa, Western Europe/NW & West Africa | 25,000 - |
| | | | 100,000 |
| Audouin's Gull | Larus audouinii | Mediterranean/N & W coasts of Africa | 25,000 - |
| | | | 100,000 |
| Black-winged Stilt | Himantopus | himantopus, SW Europe & North-west | 100,000 - |
| | himantopus | Africa/West Africa | 1,000,000 |
| Grey Plover | Pluvialis squatarola | squatarola, W Siberia/W Europe & W | 100,000 - |
| | | Africa | 1,000,000 |
| Red Knot | Calidris canutus | canutus, Northern Siberia/West & Southern | 100,000 - |
| | | Africa | 1,000,000 |
| Lesser Black-backed | Larus fuscus | graellsii, Western Europe/Mediterranean & | 100,000 - |
| Gull | | West Africa | 1,000,000 |
| Sahelian Flyway | | | |
| Demoiselle Crane | Anthropoides virgo | Black Sea (Ukraine)/North-east Africa | <=10,000 |
| | | | |

| Demoiselle Crane | Anthropoides virgo | Kalmykia/North-east Africa | 10,000 - 25,000 |
|---------------------------|-----------------------------|--|------------------------|
| Black-tailed Godwit | Limosa limosa | limosa, Eastern Europe/Central & Eastern Africa | 25,000 - 100,000 |
| Temminck's Stint | Calidris temminckii | Fennoscandia/North & West Africa | 25,000 - 100,000 |
| Spotted Redshank | Tringa erythropus | N Europe/Southern Europe, North & West Africa | 25,000 - 100,000 |
| Northern Pintail | Anas acuta | W Siberia, NE & E Europe/S Europe & West Africa | 100,000 - 1,000,000 |
| Curlew Sandpiper | Calidris ferruginea | Western Siberia/West Africa | 100,000 - 1,000,000 |
| Little Stint | Calidris minuta | N Europe/S Europe, North & West Africa | 100,000 - 1,000,000 |
| Common Redshank | Tringa totanus | totanus, Central & East Europe (breeding) | 100,000 - 1,000,000 |
| Common Coot | Fulica atra | atra, Black Sea & Mediterranean (win) | >1,000,000 |
| West Asia – East Afra | ican Flyway | | |
| Northern Bald Ibis | Geronticus eremita | South-west Asia | <=10,000 |
| Greater Sandplover | Charadrius leschenaultii | leschenaultii, Central Asia/Eastern & Southern Africa | 25,000 - 100,000 |
| Broad-billed Sandpiper | Calidris falcinellus | falcinellus, Northern Europe/SW Asia & Africa | 25,000 - 100,000 |
| Tufted Duck | Aythya fuligula | Western Siberia/SW Asia & NE Africa | 100,000 - 1,000,000 |
| Garganey | Spatula querquedula | Western Siberia/SW Asia, NE & Eastern Africa | 100,000 - 1,000,000 |
| Curlew Sandpiper | Calidris ferruginea | Central Siberia/SW Asia, E & S Africa | 100,000 - 1,000,000 |
| Temminck's Stint | Calidris temminckii | NE Europe & W Siberia/SW Asia & Eastern Africa | 100,000 - 1,000,000 |
| Sanderling | Calidris alba | alba, South-west Asia, Eastern & Southern Africa (win) | 100,000 - 1,000,000 |
| Spotted Redshank | Tringa erythropus | Western Siberia/SW Asia, NE & Eastern Africa | 100,000 - 1,000,000 |
| Marsh Sandpiper | Tringa stagnatilis | Western Asia/SW Asia, Eastern & Southern Africa | 100,000 - 1,000,000 |
| Ruff | Calidris pugnax | Northern Siberia/SW Asia, E & S Africa | >1,000,000 |
| Little Stint | Calidris minuta | Western Siberia/SW Asia, E & S Africa | >1,000,000 |
| Western Palearctic - | Atlantic Flyway | | |
| Dunlin | Calidris alpina | schinzii, Baltic/SW Europe & NW Africa | <=10,000 |
| Tundra Swan | Cygnus columbianus | bewickii, Western Siberia & NE Europe/North-west Europe | 10,000 - 25,000 |
| Purple Sandpiper | Calidris maritima | NE Canada & N Greenland (breeding) | 10,000 - 25,000 |
| Brent Goose | Branta bernicla | hrota, Canada & Greenland/Ireland | 25,000 - 100,000 |
| Greylag Goose | Anser anser | anser, Iceland/UK & Ireland | 25,000 - |
| Dunlin | Calidris alpina | schinzii, Britain & Ireland/SW Europe & | 100,000 25,000 - |
| Common Redshank | Tringa totanus | NW Africa totanus, Britain & Ireland/Britain, Ireland, | 100,000 25,000 - |
| King Eider | Somateria | East Greenland, NE Europe & Western | 100,000 |
| | spectabilis | Siberia | 1,000,000 |

| Common Eider | Somateria mollissima | mollissima, Norway & Russia | 100,000 - |
|----------------------|--------------------------------|--|------------------------|
| Common Eider | | Doltio North & Coltin Cons | 1,000,000 100,000 - |
| Common Elder | Somateria mollissima | Baltic, North & Celtic Seas | 1,000,000 - |
| Common Pochard | Aythya ferina | North-east Europe/North-west Europe | 100,000 - |
| | 11,000,00,000 | Troini Cust Zurope, Troini West Zurope | 1,000,000 |
| Red-throated Loon | Gavia stellata | North-west Europe (win) | 100,000 - |
| red infouted Boon | Garia sicilara | Notth west Europe (will) | 1,000,000 |
| Little Gull | Hydrocoloeus | Central & E Europe/SW Europe & W | 100,000 - |
| | minutus | Mediterranean | 1,000,000 |
| European Herring | Larus argentatus | argenteus, Iceland & Western Europe | 100,000 - |
| Gull | O | | 1,000,000 |
| European Herring | Larus argentatus | argentatus, North & North-west Europe | 100,000 - |
| Gull | Ü | | 1,000,000 |
| Eurasian Golden | Pluvialis apricaria | altifrons, Iceland & Faroes/East Atlantic | >1,000,000 |
| Plover | • | coast | |
| Northern Lapwing | Vanellus vanellus | Europe, W Asia/Europe, N Africa & SW Asia | >1,000,000 |
| Western Palearctic - | Black Sea and Mediterr | | |
| White-headed Duck | Oxyura leucocephala | Algeria & Tunisia | <=10,000 |
| | <u> </u> | | |
| Velvet Scoter | Melanitta fusca | Black Sea & Caspian | <=10,000 |
| Marbled Teal | Marmaronetta angustirostris | East Mediterranean | <=10,000 |
| Red-throated Loon | Gavia stellata | Caspian, Black Sea & East Mediterranean | <=10,000 |
| D 1 . 1D 1 1 | 3.7 (2) | (win) | 25.000 |
| Red-crested Pochard | Netta rufina | Black Sea & East Mediterranean | 25,000 - |
| C C .11 | D 1 1 1 1 | 1 1. NI T /A 1 | 100,000 |
| Common Goldeneye | Bucephala clangula | clangula, North-east Europe/Adriatic | 100,000 - |
| T.'1 C. 11 | 77 1 1 | WA' THE I'M DI LO O | 1,000,000 |
| Little Gull | Hydrocoloeus | W Asia/E Mediterranean, Black Sea & | 100,000 - |
| 01 1 1 11 1 0 11 | minutus | Caspian | 1,000,000 |
| Slender-billed Gull | Larus genei | Black Sea & Mediterranean (bre) | 100,000 - 1,000,000 |
| Mediterranean Gull | Larus | W Europe, Mediterranean & NW Africa | 100,000 - |
| Wicditerranean Gun | melanocephalus | W Europe, Wednerranean & IVW Africa | 1,000,000 |
| Mew Gull | Larus canus | heinei, NE Europe & Western Siberia/Black | >1,000,000 |
| Mew Guii | Larus carus | Sea & Caspian | > 1,000,000 |
| Western Palearctic - | Central and Southwest | | |
| Red-breasted | Mergus serrator | Western Siberia/South-west & Central Asia | <=10,000 |
| Merganser | mergus serranor | Western Brooma Bount West & Central Fish | 10,000 |
| Siberian Crane | Leucogeranus | Iran (win) | <=10,000 |
| | leucogeranus | | , |
| White-headed Duck | Oxyura leucocephala | East Mediterranean, Turkey & South-west | 10,000 - |
| | , I | Asia | 25,000 |
| Dalmatian Pelican | Pelecanus crispus | South-west Asia & South Asia (win) | 10,000 - |
| | | | 25,000 |
| Common Goldeneye | Bucephala clangula | clangula, Western Siberia/Caspian | 25,000 - |
| | | | 100,000 |
| Common Shelduck | Tadorna tadorna | Western Asia/Caspian & Middle East | 25,000 - |
| | | | 100,000 |
| Great Crested Grebe | Podiceps cristatus | cristatus, Caspian & South-west Asia (win) | 25,000 - |
| | | | 100,000 |
| Horned Grebe | Podiceps auritus | auritus, Caspian & South Asia (win) | 25,000 - |
| | | | 100,000 |
| Greylag Goose | Anser anser | rubrirostris Western Siberia/Caspian & Iraq | 100,000 - |
| | | | 1,000,000 |
| | | | |

| Red-crested Pochard | Netta rufina | Western & Central Asia/South-west Asia | 100,000 - |
|---------------------|---------------|--|------------|
| | | | 1,000,000 |
| Common Pochard | Aythya ferina | Western Siberia/South-west Asia | 100,000 - |
| | | | 1,000,000 |
| Greater Scaup | Aythya marila | marila, Western Siberia/Black Sea & | 100,000 - |
| | | Caspian | 1,000,000 |
| Slender-billed Gull | Larus genei | West, South-west & South Asia (bre) | 100,000 - |
| | | | 1,000,000 |
| Common Coot | Fulica atra | atra, South-west Asia (win) | >1,000,000 |

Annex 5. AEWA populations in long-term decline by flyway group

| English name | Scientific name | Population name | Size class |
|---------------------------|----------------------------|---|---------------------|
| Afrotropic - Eastern | and Southern African | Flyway | |
| Maccoa Duck | Oxyura maccoa | Southern Africa | <=10,000 |
| Maccoa Duck | Oxyura maccoa | Eastern Africa | <=10,000 |
| White-winged Flufftail | Sarothrura ayresi | Southern Africa | <=10,000 |
| White-winged Flufftail | Sarothrura ayresi | Ethiopia | <=10,000 |
| Grey Crowned Crane | Balearica regulorum | regulorum, Southern Africa (N to Angola & S Zimbabwe) | <=10,000 |
| Wattled Crane | Bugeranus carunculatus | Central & Southern Africa | <=10,000 |
| Eurasian Bittern | Botaurus stellaris | capensis, Southern Africa | <=10,000 |
| Madagascar Pondheron | Ardeola idae | Madagascar & Aldabra/Central & Eastern Africa | <=10,000 |
| Slaty Egret | Egretta vinaceigula | Central Southern Africa | <=10,000 |
| Shoebill | Balaeniceps rex | Central Tropical Africa | <=10,000 |
| Bank Cormorant | Phalacrocorax neglectus | Coastal South-west Africa | <=10,000 |
| Egyptian Plover | Pluvianus aegyptius | Eastern Africa | <=10,000 |
| Madagascar Pratincole | Glareola ocularis | Madagascar/East Africa | <=10,000 |
| Damara Tern | Sternula balaenarum | Namibia & South Africa/Atlantic coast to Ghana | <=10,000 |
| Roseate Tern | Sterna dougallii | gracilis, Seychelles & Mascarenes | <=10,000 |
| Antarctic Tern | Sterna vittata | sanctipauli | <=10,000 |
| White-backed Duck | Thalassornis leuconotus | leuconotus, Eastern & Southern Africa | 10,000 - 25,000 |
| Red-billed Teal | Anas erythrorhyncha | Madagascar | 10,000 - 25,000 |
| Grey Crowned Crane | Balearica regulorum | gibbericeps, Eastern Africa (Kenya to Mozambique) | 10,000 - 25,000 |
| Great White Pelican | Pelecanus onocrotalus | Southern Africa | 10,000 - 25,000 |
| Great Frigatebird | Fregata minor | aldabrensis, W Indian Ocean | 10,000 - 25,000 |
| Hartlaub's Gull | Larus hartlaubii | Coastal South-west Africa | 10,000 - 25,000 |
| South African Shelduck | Tadorna cana | Southern Africa | 25,000 - 100,000 |
| Southern Pochard | Netta erythrophthalma | brunnea, Southern & Eastern Africa | 25,000 - 100,000 |
| Spotted Teal | Spatula hottentota | Southern Africa (north to S Zambia) | 25,000 - 100,000 |
| Greater Flamingo | Phoenicopterus roseus | Eastern Africa | 25,000 - 100,000 |
| Black Crowned Crane | Balearica pavonina | ceciliae, Eastern Africa (Sudan to Uganda) | 25,000 - 100,000 |
| African Penguin | Spheniscus demersus | Southern Africa | 25,000 - 100,000 |
| Senegal Thick-knee | Burhinus senegalensis | North-east & Eastern Africa | 25,000 - 100,000 |

| English name | Scientific name | Population name | Size class |
|----------------------------|------------------------|---|------------|
| Wattled Lapwing | Vanellus senegallus | lateralis, Eastern & South-east Africa | 25,000 - |
| | | | 100,000 |
| African Comb Duck | Sarkidiornis | Southern & Eastern Africa | 100,000 - |
| | melanotos | | 1,000,000 |
| Red-billed Teal | Anas | Southern Africa | 100,000 - |
| | erythrorhyncha | | 1,000,000 |
| Red-knobbed Coot | Fulica cristata | Sub-Saharan Africa | 100,000 - |
| | | | 1,000,000 |
| Cattle Egret | Bubulcus ibis | ibis, Southern Africa | 100,000 - |
| C | | , | 1,000,000 |
| Cape Gannet | Morus capensis | Southern Africa | 100,000 - |
| | | | 1,000,000 |
| Cape Cormorant | Phalacrocorax | Coastal Southern Africa | 100,000 - |
| cupe comforum | capensis | Coustal Southern Fifther | 1,000,000 |
| Kittlitz's Plover | Charadrius | Southern & Eastern Africa | 100,000 - |
| Millitz 3 I lovel | pecuarius | Southern & Eastern Annea | 1,000,000 |
| Crowned Lapwing | Vanellus coronatus | coronatus, Eastern & Southern Africa | 100,000 - |
| Crowned Lapwing | vanetius coronatus | Coronatus, Eastern & Southern Africa | 1,000,000 |
| Laggar Flamings | Phoeniconaias | Eastern Africa | >1,000,000 |
| Lesser Flamingo | minor | Eastern Africa | >1,000,000 |
| Afrotropic - Sub-Sah | aran African Flyway | | |
| Striped Crake | Amaurornis | Sub-Saharan Africa | <=10,000 |
| | marginalis | | , |
| African Spoonbill | Platalea alba | Sub-Saharan Africa | 25,000 - |
| Timeum Spoonem | | | 100,000 |
| Glossy Ibis | Plegadis falcinellus | Sub-Saharan Africa (bre) | 25,000 - |
| Glossy 101s | 1 tegadis jaitetitis | Sub Sullaran / Infou (ofe) | 100,000 |
| Purple Heron | Ardea purpurea | purpurea, Tropical Africa | 25,000 - |
| Turple Heron | maca purpurea | purpurea, Tropicar Affica | 100,000 |
| Allen's Gallinule | Porphyrio alleni | Sub-Saharan Africa | 100,000 - |
| 7 men 5 Gammaie | 1 orphyrio anem | Sub Sunurum 7 mileu | 1,000,000 |
| Lesser Moorhen | Paragallinula | Sub-Saharan Africa | 100,000 - |
| Lesser Wioornen | angulata | Sub-Sanaran Arrica | 1,000,000 |
| Abdim's Stork | Ciconia abdimii | Sub-Saharan Africa & SW Arabia | 100,000 - |
| Addill's Stork | Ciconia abaimii | Sub-Saliaran Africa & SW Arabia | 1,000,000 |
| Black-headed Heron | Andon | Sub-Saharan Africa | |
| black-neaded Heron | Ardea | Sub-Sanaran Amea | 100,000 - |
| Little Ennet | melanocephala | C-l- C-l Africa | 1,000,000 |
| Little Egret | Egretta garzetta | garzetta, Sub-Saharan Africa | 100,000 - |
| Caula Fana | D 1 1 '1' | '1.'. The all A.C.' | 1,000,000 |
| Cattle Egret | Bubulcus ibis | ibis, Tropical Africa | >1,000,000 |
| Afrotropic - Western | and Central African F | lyway | |
| White-backed Duck | Thalassornis | leuconotus, West Africa | <=10,000 |
| | leuconotus | | |
| African Pygmy- | Nettapus auritus | West Africa | <=10,000 |
| goose Spotted Tool | Constal a la attantata | Lake Chad Basin | <-10,000 |
| Spotted Teal | Spatula hottentota | | <=10,000 |
| Cape Teal | Anas capensis | Lake Chad basin | <=10,000 |
| Streaky-breasted Flufftail | Sarothrura boehmi | Central Africa | <=10,000 |
| Black Crowned Crane | Balearica pavonina | pavonina, West Africa (Senegal to Chad) | <=10,000 |
| Eurasian Spoonbill | Platalea leucorodia | balsaci, Coastal West Africa (Mauritania) | <=10,000 |
| Western Reef-egret | Egretta gularis | gularis, West Africa | 10,000 - |
| Western Reer-egiet | DSTORIA SMAILE | guiaris, West Hiried | 10,000 |

| English name | Scientific name | Population name | Size class |
|----------------------|--------------------------|---|-------------------------|
| African Comb Duck | Sarkidiornis | West Africa | 25,000 - |
| | melanotos | | 100,000 |
| Rock Pratincole | Glareola nuchalis | liberiae, West Africa | 100,000 - |
| | | | 1,000,000 |
| Central Asian Flyway | | | |
| Eurasian Spoonbill | Platalea leucorodia | leucorodia, Western Asia/South-west & | 25,000 - |
| Sandwich Tern | Thalasseus | South Asia sandvicensis, West & Central Asia/South- | 100,000 25,000 - |
| Saliuwich Telli | sandvicensis | west & South Asia | 100,000 |
| Greater Flamingo | Phoenicopterus | South-west & South Asia | 100,000 - |
| Ofeater Mainingo | roseus | South-west & South Asia | 1,000,000 |
| East Atlantic Flyway | | | , , |
| Common Little | Ixobrychus minutus | minutus, W Europe, NW Africa/Subsaharan | 10,000 - |
| Bittern | | Africa | 25,000 |
| Little Tern | Sternula albifrons | albifrons, West Mediterranean/ W Africa | 10,000 - |
| | | (bre) | 25,000 |
| Black-crowned | Nycticorax | nycticorax, W Europe, NW Africa (bre) | 25,000 - |
| Night-heron | nycticorax | | 100,000 |
| Kentish Plover | Charadrius | alexandrinus, West Europe & West | 25,000 - |
| | alexandrinus | Mediterranean/West Africa | 100,000 |
| Black-tailed Godwit | Limosa limosa | limosa, Western Europe/NW & West Africa | 25,000 - |
| D 11 TD | | Y AC | 100,000 |
| Ruddy Turnstone | Arenaria interpres | interpres, Northern Europe/West Africa | 25,000 - |
| Eurasian | Uasmatonus | ostrologus Europa/Couth & Wast Europa & | 100,000 100,000 - |
| Oystercatcher | Haematopus ostralegus | ostralegus, Europe/South & West Europe & NW Africa | 1,000,000 |
| Common Ringed | Charadrius | psammodromus, Canada, Greenland & | 100,000 - |
| Plover | hiaticula | Iceland/W & S Africa | 1,000,000 |
| Eurasian Curlew | Numenius arquata | arquata, Europe/Europe, North & West | 100,000 - |
| Ediusian Cario II | Trumentus arquata | Africa | 1,000,000 |
| Bar-tailed Godwit | Limosa lapponica | taymyrensis, Western Siberia/West & South- | 100,000 - |
| | • • | west Africa | 1,000,000 |
| Red Knot | Calidris canutus | canutus, Northern Siberia/West & Southern | 100,000 - |
| | | Africa | 1,000,000 |
| Common Redshank | Tringa totanus | totanus, Northern Europe (breeding) | 100,000 - |
| | | | 1,000,000 |
| Black Tern | Chlidonias niger | niger, Europe & Western Asia/Atlantic coast | 100,000 - |
| Red Phalarope | Phalaropus | of Africa Canada & Greenland/Atlantic coast of Africa | 1,000,000 >1,000,000 |
| Keu Filalatope | fulicarius | Canada & Greeniand/Attanuc coast of Africa | >1,000,000 |
| Black-legged | Rissa tridactyla | tridactyla, Arctic from NE Canada to Novaya | >1,000,000 |
| Kittiwake | , | Zemlya/N Atlantic | |
| Nearctic | | • | |
| Thick-billed Murre | Uria lomvia | lomvia, W Atlantic (bre) | >1,000,000 |
| Sahelian Flyway | | | |
| Marbled Teal | Marmaronetta | West Mediterranean/West Medit. & West | <=10,000 |
| | angustirostris | Africa | \ -10,000 |
| Baillon's Crake | Zapornia pusilla | intermedia, Europe (bre) | <=10,000 |
| Demoiselle Crane | Anthropoides virgo | Black Sea (Ukraine)/North-east Africa | <=10,000 |
| Caspian Tern | Hydroprogne caspia | Black Sea (bre) | <=10,000 |
| Caspian Tern | Hydroprogne caspia | Baltic (bre) | <=10,000 |
| Demoiselle Crane | Anthropoides virgo | Kalmykia/North-east Africa | 10,000 - |
| | 1 | | 25,000 |

| English name | Scientific name | Population name | Size class |
|----------------------|----------------------------|---|------------------------|
| Collared Pratincole | Glareola pratincola | pratincola, Black Sea & E | 10,000 - |
| | | Mediterranean/Eastern Sahel zone | 25,000 |
| Squacco Heron | Ardeola ralloides | ralloides, C & E Europe, Black Sea & E | 25,000 - |
| | | Mediterranean (bre) | 100,000 |
| Kentish Plover | Charadrius alexandrinus | alexandrinus, Black Sea & East Mediterranean/Eastern Sahel | 25,000 - |
| Black-tailed Godwit | Limosa limosa | limosa, Eastern Europe/Central & Eastern | 100,000 25,000 - |
| Diack-tailed Godwit | Limosa iimosa | Africa | 100,000 |
| Temminck's Stint | Calidris temminckii | Fennoscandia/North & West Africa | 25,000 - |
| | | | 100,000 |
| Spotted Redshank | Tringa erythropus | N Europe/Southern Europe, North & West | 25,000 - |
| | | Africa | 100,000 |
| Marsh Sandpiper | Tringa stagnatilis | Eastern Europe/West & Central Africa | 25,000 - |
| Eurasian Wigeon | Mareca penelope | W. Cibaria & NE Europa/Plank Con & | 100,000 - |
| Eurasian Wigeon | тагеса репеюре | W Siberia & NE Europe/Black Sea & Mediterranean | 1,000,000 |
| Spotted Crake | Porzana porzana | Europe/Africa | 100,000 - |
| -F | | | 1,000,000 |
| Little Crake | Zapornia parva | Western Eurasia/Africa | 100,000 - |
| | | | 1,000,000 |
| Eurasian Bittern | Botaurus stellaris | stellaris, C & E Europe, Black Sea & E | 100,000 - |
| C 1 C 1: | C 1: 1 : C : | Mediterranean (bre) | 1,000,000 |
| Curlew Sandpiper | Calidris ferruginea | Western Siberia/West Africa | 100,000 - 1,000,000 |
| Little Stint | Calidris minuta | N Europe/S Europe, North & West Africa | 100,000 - |
| Little 5thit | Canaris minuta | 1 Europe, 5 Europe, 1 torur & West Milea | 1,000,000 |
| Common Redshank | Tringa totanus | totanus, Central & East Europe (breeding) | 100,000 - |
| | | , 1 | 1,000,000 |
| Common Moorhen | Gallinula chloropus | chloropus, Europe & North Africa | >1,000,000 |
| Common Coot | Fulica atra | atra, Black Sea & Mediterranean (win) | >1,000,000 |
| Ruff | Calidris pugnax | Northern Europe & Western Siberia/West Africa | >1,000,000 |
| Common Snipe | Gallinago gallinago | gallinago, Europe/South & West Europe & NW Africa | >1,000,000 |
| Common Sandpiper | Actitis hypoleucos | West & Central Europe/West Africa | >1,000,000 |
| West Asia – East Afr | ican Flyway | | |
| Eurasian Spoonbill | Platalea leucorodia | archeri, Red Sea & Somalia | <=10,000 |
| Northern Bald Ibis | Geronticus eremita | South-west Asia | <=10,000 |
| Sociable Lapwing | Vanellus gregarius | Central Asia/S, SW Asia, NE Africa | <=10,000 |
| Whimbrel | Numenius phaeopus | alboaxilliaris, N of Caspian/Eastern Africa | <=10,000 |
| Eurasian Curlew | Numenius arquata | suschkini, South-east Europe & South-west | <=10,000 |
| Great Knot | Calidris tenuirostris | Asia (bre) Eastern Siberia/SW Asia & W Southern Asia | <=10,000 |
| White Stork | Ciconia ciconia | ciconia, Western Asia/South-west Asia | 10,000 - |
| | | | 25,000 |
| Purple Heron | Ardea purpurea | purpurea, SW Asia (bre) | 10,000 - 25,000 |
| Caspian Plover | Charadrius | SE Europe & West Asia/E & Central | 10,000 - |
| Cuspium i 10 voi | asiaticus | Southern Africa | 25,000 |
| Common Gull- | Gelochelidon | nilotica, Black Sea & East | 10,000 - |
| billed Tern | nilotica | Mediterranean/Eastern Africa | 25,000 |
| Little Egret | Egretta garzetta | garzetta, Western Asia/SW Asia, NE & | 25,000 - |
| | | Eastern Africa | 100,000 |

| English name | Scientific name | Population name | Size class |
|---------------------------|------------------------|---|------------------------|
| Eurasian | Haematopus | longipes, SE Eur & W Asia/SW Asia & NE | 25,000 - |
| Oystercatcher | ostralegus | Africa | 100,000 |
| Grey Plover | Pluvialis squatarola | squatarola, C & E Siberia/SW Asia, Eastern & Southern Africa | 25,000 - |
| Pacific Golden | Dl | | 100,000 25,000 - |
| Plover | Pluvialis fulva | North-central Siberia/South & SW Asia, NE Africa | 100,000 |
| Ruddy Turnstone | Arenaria interpres | interpres, West & Central Siberia/SW Asia, E | 25,000 - |
| | 1 | & S Africa | 100,000 |
| Broad-billed | Calidris falcinellus | falcinellus, Northern Europe/SW Asia & | 25,000 - |
| Sandpiper | ~ | Africa | 100,000 |
| Collared Pratincole | Glareola pratincola | pratincola, SW Asia/SW Asia & NE Africa | 25,000 - |
| Sooty Gull | Larus hemprichii | Red Sea, Gulf, Arabia & Eastern Africa | 100,000 25,000 - |
| Booty Guil | Д аназ нетрисни | Red Sea, Guii, Masia & Lastein Milea | 100,000 |
| Lesser Black- | Larus fuscus | fuscus, NE Europe/Black Sea, SW Asia & | 25,000 - |
| backed Gull | | Eastern Africa | 100,000 |
| Little Tern | Sternula albifrons | albifrons, Black Sea & East Mediterranean | 25,000 - |
| | | (bre) | 100,000 |
| Tufted Duck | Aythya fuligula | Western Siberia/SW Asia & NE Africa | 100,000 - |
| Garganey | Spatula | Western Siberia/SW Asia, NE & Eastern | 1,000,000 100,000 - |
| Gargancy | querquedula | Africa | 1,000,000 |
| Northern Shoveler | Spatula clypeata | W Siberia/SW Asia, NE & Eastern Africa | 100,000 - |
| | 1 71 | , | 1,000,000 |
| Gadwall | Mareca strepera | strepera, Western Siberia/SW Asia & NE | 100,000 - |
| | | Africa | 1,000,000 |
| Eurasian Wigeon | Mareca penelope | Western Siberia/SW Asia & NE Africa | 100,000 - |
| Mallard | Anas platyrhynchos | platyrhynchos, Western Siberia/South-west | 1,000,000 100,000 - |
| Wanara | mus piaiymynenos | Asia | 1,000,000 |
| Northern Pintail | Anas acuta | Western Siberia/SW Asia & Eastern Africa | 100,000 - |
| | | | 1,000,000 |
| Grey Heron | Ardea cinerea | cinerea, West & South-west Asia (bre) | 100,000 - |
| Black-tailed Godwit | Limosa limosa | limosa, West-central Asia/SW Asia & | 1,000,000 100,000 - |
| Diack-tailed Godwit | Limosa timosa | Eastern Africa | 1,000,000 |
| Curlew Sandpiper | Calidris ferruginea | Central Siberia/SW Asia, E & S Africa | 100,000 - |
| | | | 1,000,000 |
| Temminck's Stint | Calidris temminckii | NE Europe & W Siberia/SW Asia & Eastern | 100,000 - |
| Great Snipe | Gallinago media | Africa Western Siberia & NE Europe/South-east | 1,000,000 100,000 - |
| Great Shipe | Gaiimago media | Africa | 1,000,000 |
| Common Redshank | Tringa totanus | ussuriensis, Western Asia/SW Asia, NE & | 100,000 - |
| | | Eastern Africa | 1,000,000 |
| Marsh Sandpiper | Tringa stagnatilis | Western Asia/SW Asia, Eastern & Southern | 100,000 - |
| | | Africa | 1,000,000 |
| Ruff | Calidris pugnax | Northern Siberia/SW Asia, E & S Africa | >1,000,000 |
| Little Stint | Calidris minuta | Western Siberia/SW Asia, E & S Africa | >1,000,000 |
| Common Snipe | Gallinago gallinago | gallinago, Western Siberia/South-west Asia & Africa | >1,000,000 |
| Common | Tringa nebularia | Western Siberia/SW Asia, E & S Africa | >1,000,000 |
| Greenshank Wood Sandpiper | Tringa alamaala | NE Europa & W. Cibaria/Eastann & Cauthann | ×1 000 000 |
| Wood Sandpiper | Tringa glareola | NE Europe & W Siberia/Eastern & Southern Africa | >1,000,000 |
| White-winged Tern | Chlidonias | Eastern Europe & Western Asia/Africa | >1,000,000 |
| | leucopterus | | |

| English name | Scientific name | Population name | Size class |
|----------------------|-------------------------------|---|------------------------|
| Western Palearctic - | Atlantic Flyway | | |
| Yellow-billed Loon | Gavia adamsii | Northern Europe (win) | <=10,000 |
| Dunlin | Calidris alpina | schinzii, Baltic/SW Europe & NW Africa | <=10,000 |
| Tundra Swan | Cygnus | bewickii, Western Siberia & NE | 10,000 - |
| Tuliulu Swall | columbianus | Europe/North-west Europe | 25,000 |
| Greater White- | Anser albifrons | flavirostris, Greenland/Ireland & UK | 10,000 - |
| fronted Goose | v | , | 25,000 |
| Purple Sandpiper | Calidris maritima | NE Canada & N Greenland (breeding) | 10,000 - |
| | | | 25,000 |
| Bean Goose | Anser fabalis | fabalis, North-east Europe/North-west Europe | 25,000 - |
| Red-necked Grebe | Do dio ona onia o ona | anicacana North west Evrope (win) | 100,000 |
| Red-necked Grebe | Podiceps grisegena | grisegena, North-west Europe (win) | 25,000 - 100,000 |
| Common Redshank | Tringa totanus | totanus, Britain & Ireland/Britain, Ireland, | 25,000 - |
| Common Redshank | Tringa totanus | France | 100,000 |
| Great Black-backed | Larus marinus | North & West Europe | 25,000 - |
| Gull | | r | 100,000 |
| Black Guillemot | Cepphus grylle | grylle, Baltic Sea | 25,000 - |
| | | | 100,000 |
| Black Guillemot | Cepphus grylle | islandicus, Iceland | 25,000 - |
| | | | 100,000 |
| Common Eider | Somateria | mollissima, Norway & Russia | 100,000 - |
| G P'1 | mollissima | Did Not 1 a City C | 1,000,000 |
| Common Eider | Somateria | Baltic, North & Celtic Seas | 100,000 - |
| Velvet Scoter | mollissima Melanitta fusca | Western Siberia & Northern Europe/NW | 1,000,000 100,000 - |
| Vervei Scoler | тешни јаѕса | Europe | 1,000,000 |
| Red-breasted | Mergus serrator | North-west & Central Europe (win) | 100,000 - |
| Merganser | mer gus serranor | Tiotal west et commun Zurope (vim) | 1,000,000 |
| Common Pochard | Aythya ferina | North-east Europe/North-west Europe | 100,000 - |
| | | | 1,000,000 |
| Tufted Duck | Aythya fuligula | North-west Europe (win) | 100,000 - |
| | | | 1,000,000 |
| Arctic Loon | Gavia arctica | arctica, Northern Europe & Western | 100,000 - |
| Red Knot | Calidris agnutus | Siberia/Europe islandica, NE Canada & Greenland/Western | 1,000,000 100,000 - |
| Keu Kiiot | Calidris canutus | Europe | 1,000,000 |
| Little Gull | Hydrocoloeus | Central & E Europe/SW Europe & W | 100,000 - |
| Little Gun | minutus | Mediterranean | 1,000,000 |
| European Herring | Larus argentatus | argenteus, Iceland & Western Europe | 100,000 - |
| Gull | O | 1 | 1,000,000 |
| European Herring | Larus argentatus | argentatus, North & North-west Europe | 100,000 - |
| Gull | | | 1,000,000 |
| Common Murre | Uria aalge | hyperborea, Svalbard, N Norway to Novaya | 100,000 - |
| Long toiled Duels | Clangula hyomalia | Zemlya Western Siberia (North Europa (bra) | 1,000,000 |
| Long-tailed Duck | Clangula hyemalis | Western Siberia/North Europe (bre) | >1,000,000 |
| Common Goldeneye | Bucephala clangula | clangula, North-west & Central Europe (win) | >1,000,000 |
| Eurasian Wigeon | Mareca penelope | Western Siberia & NE Europe/NW Europe | >1,000,000 |
| Common Coot | Fulica atra | atra, North-west Europe (win) | >1,000,000 |
| Northern Lapwing | Vanellus vanellus | Europe, W Asia/Europe, N Africa & SW Asia | >1,000,000 |
| Common Snipe | Gallinago gallinago | faeroeensis, Iceland, Faroes & Northern Scotland/Ireland | >1,000,000 |
| Black-headed Gull | Larus ridibundus | W Europe/W Europe, W Mediterranean, West Africa | >1,000,000 |

| English name | Scientific name | Population name | Size class |
|--------------------------------|--------------------------------|--|------------------------|
| Mew Gull | Larus canus | canus, NW & C Europe/Atlantic coast & Mediterranean | >1,000,000 |
| Thick-billed Murre | Uria lomvia | lomvia, E Atlantic (bre) | >1,000,000 |
| Western Palearctic - | Black Sea and Mediter | ranean Flyway | |
| Lesser White- fronted Goose | Anser erythropus | Fennoscandia | <=10,000 |
| Velvet Scoter | Melanitta fusca | Black Sea & Caspian | <=10,000 |
| Marbled Teal | Marmaronetta angustirostris | East Mediterranean | <=10,000 |
| Red-throated Loon | Gavia stellata | Caspian, Black Sea & East Mediterranean (win) | <=10,000 |
| Greater Sandplover | Charadrius leschenaultii | columbinus, Turkey & SW Asia/E. Mediterranean & Red Sea | <=10,000 |
| Slender-billed | Numenius | Central Siberia/Mediterranean & SW Asia | <=10,000 |
| Curley | tenuirostris | multiplicate in Direct Con 9 To 1 | 25.000 |
| Greylag Goose | Anser anser | rubrirostris, Black Sea & Turkey | 25,000 - 100,000 |
| Red-breasted | Mergus serrator | North-east Europe/Black Sea & | 25,000 - |
| Merganser | O | Mediterranean | 100,000 |
| Red-necked Grebe | Podiceps grisegena | grisegena, Black Sea & Mediterranean (win) | 25,000 - |
| Horned Grebe | Podiceps auritus | auritus, North-east Europe (small-billed) | 100,000 25,000 - |
| Horned Grebe | 1 ouiceps unritus | auritus, North-east Europe (smair-onieu) | 100,000 |
| Eurasian Dotterel | Eudromias | Europe/North-west Africa | 25,000 - |
| C 0.11 | morinellus | 1 1 N 4 4 5 (A1) 2 | 100,000 |
| Common Goldeneye | Bucephala clangula | clangula, North-east Europe/Adriatic | 100,000 - |
| Black-necked Grebe | Podiceps nigricollis | nigricollis, Europe/South & West Europe & | 1,000,000 100,000 - |
| Diack-liceked Grebe | 1 oaiceps nigricoilis | North Africa | 1,000,000 |
| Little Gull | Hydrocoloeus | W Asia/E Mediterranean, Black Sea & | 100,000 - |
| | minutus | Caspian | 1,000,000 |
| Mallard | Anas platyrhynchos | platyrhynchos, Northern Europe/West Mediterranean | >1,000,000 |
| Eurasian Woodcock | Scolopax rusticola | Europe/South & West Europe & North Africa | >1,000,000 |
| Mew Gull | Larus canus | heinei, NE Europe & Western Siberia/Black Sea & Caspian | >1,000,000 |
| Western Palearctic – | Central and Southwes | * | |
| Bean Goose | Anser fabalis | johanseni, West & Central Siberia/Turkmenistan to W China | <=10,000 |
| Red-breasted Merganser | Mergus serrator | Western Siberia/South-west & Central Asia | <=10,000 |
| Siberian Crane | Leucogeranus leucogeranus | Iran (win) | <=10,000 |
| Roseate Tern | Sterna dougallii | gracilis, North Arabian Sea (Oman) | <=10,000 |
| White-headed Duck | Oxyura leucocephala | East Mediterranean, Turkey & South-west Asia | 10,000 - 25,000 |
| Dalmatian Pelican | Pelecanus crispus | South-west Asia & South Asia (win) | 10,000 - 25,000 |
| Lesser White- fronted Goose | Anser erythropus | NE Europe & W Siberia/Black Sea & Caspian | 25,000 - 100,000 |
| Common Goldeneye | Bucephala clangula | clangula, Western Siberia/Caspian | 25,000 - 100,000 |
| Common Shelduck | Tadorna tadorna | Western Asia/Caspian & Middle East | 25,000 - |
| | | | 100,000 |

| English name | Scientific name | Population name | Size class |
|---------------------|----------------------|--|------------|
| Ruddy Shelduck | Tadorna ferruginea | Western Asia & Caspian/Iran & Iraq | 25,000 - |
| | | • • | 100,000 |
| Great Crested Grebe | Podiceps cristatus | cristatus, Caspian & South-west Asia (win) | 25,000 - |
| | | | 100,000 |
| Horned Grebe | Podiceps auritus | auritus, Caspian & South Asia (win) | 25,000 - |
| | | | 100,000 |
| Great White Egret | Ardea alba | alba, Western Asia/South-west Asia | 25,000 - |
| | | | 100,000 |
| Pygmy Cormorant | Microcarbo | South-west Asia | 25,000 - |
| | pygmaeus | | 100,000 |
| Eurasian Dotterel | Eudromias | Asia/Middle East | 25,000 - |
| | morinellus | | 100,000 |
| Greylag Goose | Anser anser | rubrirostris Western Siberia/Caspian & Iraq | 100,000 - |
| | | | 1,000,000 |
| Red-crested Pochard | Netta rufina | Western & Central Asia/South-west Asia | 100,000 - |
| | | | 1,000,000 |
| Common Pochard | Aythya ferina | Western Siberia/South-west Asia | 100,000 - |
| | | | 1,000,000 |
| Greater Scaup | Aythya marila | marila, Western Siberia/Black Sea & Caspian | 100,000 - |
| | | | 1,000,000 |
| Black-necked Grebe | Podiceps nigricollis | nigricollis, Western Asia/South-west & South | 100,000 - |
| | | Asia | 1,000,000 |
| Socotra Cormorant | Phalacrocorax | Arabian Coast | 100,000 - |
| | nigrogularis | | 1,000,000 |
| Slender-billed Gull | Larus genei | West, South-west & South Asia (bre) | 100,000 - |
| | | | 1,000,000 |
| Common Coot | Fulica atra | atra, South-west Asia (win) | >1,000,000 |

Annex 6. List of national PECBMS coordinators

Norbert Teufelbauer, Benjamin Seaman – BirdLife Austria, Austria

Antoine Derouaux – Aves – Natagora, Belgium (Wallonia)

Iordan Hristov – Bulgarian Society for the Protection of Birds (BSPB), Bulgaria

Christina Ieronymidou – BirdLife Cyprus, Cyprus

Jiří Reif – Institute for Environmental Studies, Charles University in Prague, Faculty of Science, Czech Republic

Daniel Palm Eskildsen – DOF/BirdLife Denmark

Aleksi Lehikoinen – Zoological Museum, Finnish Museum of Natural History, Finland

Benoit Fontaine, Frédéric Jiguet – Centre d'Écologie et des Sciences de la Conservation (UMR 7204) - Muséum national d'Histoire naturelle, France

Sven Trautmann – Dachverband Deutscher Avifaunisten, Germany

Danae Portolou - Hellenic Ornithological Society (HOS), Greece

Lesley Lewis - BirdWatch Ireland and the National Parks and Wildlife Service, Ireland

Ainars Aunins – Latvian Ornithological Society, Latvia

Petras Kurlavičius – Lithuanian Ornithological Society, Lithuania

Cindy Redel – Centrale Ornithologique, natur&ëmwelt a.s.b.l. (BirdLife Luxembourg), Luxembourg

Chris van Turnhout – Sovon (Dutch Centre for Field Ornithology), The Netherlands

Ingar Jostein Øien, John Atle Kålås, – BirdLife Norway and Norwegian Institute for Nature Research, Norway

Tomasz Chodkiewicz – OTOP/BirdLife Poland (The Polish Society for the Protection of Birds), Poland

Hany Alonso – SPEA – Sociedade Portuguesa para o Estudo das Aves, Portugal

Zoltán Benkő – Romanian Ornithological Society, in cooperation with the Association for Bird and Nature Protection "Milvus Group", Romania

Jozef Ridzoň – Slovak Ornithological Society/BirdLife Slovakia

Primož Kmecl – DOPPS-BirdLife Slovenia, Slovenia

Blas Molina – SEO/BirdLife, Spain

Åke Lindström – Dept. of Biology, Lund University, Sweden

Hans Schmid, Nicolas Strebel – Swiss Ornithological Institute, Switzerland

David Noble – British Trust for Ornithology, United Kingdom

Annex 7. List of current national IWC coordinators

Taulant Bino (Albania, Albanian Ornithological Society); Nadjiba Bendjedda & Samir Sayoud (Algeria, Direction Generale des Forets); Miguel Xavier (Angola, Instituto Nacional Da Biodiversidade e Áreas De Conservação (INBAC)); Mamikon Ghasabyan (Armenia, Armenian Society for the Protection of Birds); Norbert Teufelbauer & Johannes Laber (Austria, Birdlife Austria); Enam Ul Haque & Samiul Mohsanin (Bangladesh, Bangladesh Bird Club); Viktor Natykanets (Belarus, Scientific Practical Centre for Biological Resources of National Academy of Sciences of Belarus); Koen Devos (Belgium, Research Institute for Nature and Forest (INBO)); Jean- Yves Paquet (Belgium, La Centrale Ornithologique Aves (AVES)); Hughes Akpona & Melkior Kouchade (Benin, Direction Générale des Forêts et des Resources Naturelles (DGFRN)); Toussaint Loubegnon (Benin, Université de Kétou); Goran Topić (Bosnia-Herzegovina, Naše ptice); Stephanie Tyler (Botswana, BirdLife Botswana); Idrissa Ouedraogo (Burkina Faso, NATURAMA); Valeri Georgiev (Bulgaria, Ministry of Environment and Water); Eric Niyongabo & Arsène Manirambona (Burundi, Association Burundaise pour la Protection de la Nature); Gordon Ajonina (Cameroon, Cameroon Wildlife Conservation Society); Tommy Melo (Cabo Verde, Biosfera I); Jonas Nekema (Central African Republic, Service des Inventaires et Aménagement de la Faune, Ministère des Eaux et Forêts); Hugh Doulton & Amelaid Houmadi (Comoros, Dahari); Jérôme Mokoko Ikonga (Republic of the Congo, WCS-Congo); Salimata Kone & Damo Edmond Kouadio (Côte D'Ivoire, Direction de la Faune et des Ressources Cynégétiques, Ministère des Eaux et Forêts); Pierre Mavuemba (Democratic Republic Of Congo, Institut Supérieur de Navigation et de Pêche); Tibor Mikuska & Adrian Tomik (Croatia, Croatian Society for Bird and Nature Protection); Christina Ieronymidou (Cyprus, BirdLife Cyprus); Zuzana Musilová (Czechia, Faculty of Environmental Sciences, Czech University of Life Sciences); Preben Clausen (Denmark, Aarhus University): Houssein Kassim Mohamed (Diibouti, Association Diibouti Nature): Wed Abdou (Egypt, Egyptian Environmental Affairs Agency, Nature Conservation Sector); Ghebrehiwet Medhanie & Russom Tewlde Teklay (Eritrea, Eritrea Institute of Technology); Leho Luigujoe (Estonia, Estonian University of Life Sciences); Aleksi Lehikoinen (Finland, Finnish Museum of Natural History); Markku Mikkola-Roos (Finland, Finnish Environment Institute (SYKE)); Mihret Ewnetu (Ethiopia, Ethiopian Wildlife Conservation Authority); Clémence Gaudard, Lucie Schmaltz & Caroline Moussy (France, Ligue pour la Protection des Oiseaux); Alphonsine Koumba Mfoubou (Gabon, Service des Inventaires et de la Protection de la Faune, Ministère des Eaux et Forêts); Abdoulie Sawo (Gambia, Department of Parks and Wildlife Management); Jimsher Mamuchadze (Georgia, Environmental Association PSOVI); Johannes Wahl & Nikolas Prior (Germany, Dachverband Deutscher Avifaunisten (DDA)); Charles Amankwah (Ghana, Wildlife Division of the Forestry Commission of Ghana); Yaa Ntiamoa-Baidu & Jones Quartey (Ghana, Centre for African Wetlands); Danae Portolou (Greece, Hellenic Ornithological Society (HOS)); Namory Keita (Guinea, Direction Nationale des Eaux et Forêts); Joãozinho Sá (Guinea Bissau, ODZH/Wetlands International Guinee- Bissau Office); Sándor Faragó (Hungary, University of West-Hungary); P. Sathiyaselvam (India, Bombay Natural History Society); Dhruv Verma (India, Wetlands International); Niamh Fitzgerald & Lesley Lewis (Ireland, Birdwatch Ireland); Marco Zenatello (Italy, Istituto Superiore per la Protezione e la Ricerca Ambientale (ISPRA)); Ilhan (Ireene) Madindou (Kenya, National Museum of Kenya); Colin Jackson (Kenya, A Rocha Kenya); Antra Stipniece (Latvia, University of Latvia, Institute of Biology); Michael Garbo (Liberia, Society for Conservation of Nature of Liberia (SCNL); Khaled Salem Etayeb (Libya, Libyan Society of Birds); Laimonas Sniauksta (Lithuania, Lithuanian Ornithological Society (LOD)); Elisabeth Kirsch (Luxembourg, Centrale Ornithologique Luxembourg, natur&ëmwelt a.s.b.l); Rivo Rabarisoa (Madagascar, Asity Madagascar); Samuel Lenard Chihana (Malawi, Wildlife and Environmental Society of Malawi (WESM)); Bouba Fofana (Mali, Wetlands International Mali); John J. Borg (Malta, BirdLife Malta); Sidi Mohamed Ould Lehlou (Mauritania, Directeur of the Direction des Aires Protégées et du Littoral); Amadou Kidé (Mauritania, Parc National Banc d'Arguin); Daf Ould Sehla Ould Daf & Zeine Abidine (Mauritania, Parc National du Diawling); Seewajee Pandoo (Mauritius, National Parks and Conservation Service); Emilien Dautrey & Thomas Ferrari (Mayotte, GEPOMAY); Vitalie Ajder (Moldova, Societatea Pentru Protectia Păsărilor și a Naturii); Andrej Vizi (Montenegro, Natural History Museum of Montenegro); Mohamed Dakki (Morocco, GREPOM); Holger Kolberg

(Namibia, Ministry of Environment & Tourism & Namibian Bird Club); Hem Sagar Baral (Nepal, Himalayan Nature); Abdou Malam Issa (Niger, Service de l'Aménagement de la Faune et de l'Apiculture); Joseph Onoja & Mohammed Garba Boyi (Nigeria, Nigerian Conservation Foundation (NCF)); Danka Uzunova (North Macedonia, Macedonian Ecological Society); Menno Hornman (Netherlands, SOVON); Svein-Håkon Lorentsen (Norway, Norwegian Institute for Nature Research (NINA)); Altaf Hussain & Ali Mehrban (Pakistan, Zoological Survey of Pakistan); Wlodzimierz Meissner (Poland, University of Gdansk); Vitor Encarnação (Portugal, Instituto da Conservação da Natureza e das Florestas (ICNF)); Cristi Domsa (Romania, Romanian Ornithological Society (SOR)); Alexander Solokha (Russian Federation, State Information-Analytical Center of Game Animals and Habitats); Claudien Nsabagasani (Rwanda, Birding and Educational Tours LTD); Antonio Meyer (São Tomé and Príncipe, Direcção das Florestas); Ibrahima Gueye & Aminata Sall Diop (Senegal, Ministère de l'environnement et du développement durable); Marko Šćiban (Serbia, Bird Protection and Study Society of Serbia (BPSSS)); April Burt (Seychelles, Seychelles Island Foundation); Papanie Bai Sesay (Sierra Leone, Conservation Society of Sierra Leone); Michal Baláž & Jozef Ridzon (Slovakia, Slovak Ornithological Society (SOS)); Luka Božič (Slovenia, Društvo Za Opazovanje In Proučevanje Ptic Slovenije (DOPPS)); Michael Brooks (South Africa, Animal Demography Unit of the University of Cape Town); Minasona Lero Peter (South Sudan, Ministry of Environment, Wildlife Conservation and Tourism); Blas Molina (Spain, SEO/BirdLife); Udaya Sirivardana & Deepal Warakagoda (Sri Lanka, Ceylon Bird Club); Ibrahim M Hashim (Sudan, Sudanese Wildlife Society); Ara Monadjim & Muzi Subiya (Swaziland, University of Swaziland); Fredrik Haas (Sweden, University of Lund); Nicolas Strebel (Switzerland, Vogelwarte); Ally Nkwabi (Tanzania, Tanzania Wildlife Research Institute (TAWRI)); Jasson John (Tanzania, University of Dar es Salaam); Maurice Agbeti (Togo, Direction de la Faune et de la Chasse); Hichem Azafzaf (Tunisia, Les Amis des Oiseaux (AAO)); Kiraz Erciyas Yavuz (Turkey, Ondokuz Mayis University); Achilles Byaruhanga & Judith Mirembe (Uganda, Nature Uganda); Vasiliy Kostiushyn (Ukraine, Institute of Zoology of the National Academy of Sciences of Ukraine); Teresa Frost (United Kingdom, British Trust for Ornithology (BTO)); Chris Wood (Zambia, BirdWatch Zambia); Ian Riddell (Zimbabwe, BirdLife Zimbabwe).